Dayton Environmental Testing, LLC



Our Services:

- Asbestos Inspections
- Asbestos Abatement Design
- Asbestos Abatement Oversight
- Asbestos Management Planning
- Phase I Environmental Site Assessments
- Radon Measurements
- Mold Investigations
- Lead-Based Paint Inspections
- Hazardous Materials Assessments
- Asbestos Training Services
- Mercury Vapor Assessments

AHERA Asbestos Management Plan

Chamberlain Middle School 720 Fairview Drive Carlisle, Ohio 45005

Prepared for:

Carlisle Local Schools 724 Fairview Drive Carlisle, Ohio 45005 (937) 746-0710

> Report Date: October 14. 2016 Project Number: 16-068-001

Ohio | Indiana | Kentucky | Michigan

35 Compark Road, Suite 203, Dayton, Ohio 45459 937-751-7872 Office www.daytontesting.com

Table of Contents

Dis	claime	r	Page . 1
1 በ	Introd	duction	3
1.0		Background	
		Contact Information	
	1.2	1.2.1 Local Education Agency and School Information	
		1.2.2 Designated Person Information	
		1.2.3 Management Planner(s) Information	
	1.3	School Building List	
	1.4	Designated Person Assurances/True and Correct Statement	5
	1.5	Evaluation of Resources	6
2.0	Initial	Inspection, Re-Inspections, and Periodic Surveillances	8
		Initial Inspection	
		Re-Inspections	
		Periodic Surveillances	
3.0		onse Actions	
		Selecting A Response Action or Other Action	
	3.2	Completion of Response Actions	11
4.0	Opera	ations and Maintenance	13
	4.1	Plan for Operations and Maintenance (O&M)	13
		Cleaning Procedures	
	4.3	Housekeeping Preventative Measures	15
		Other Preventative Measures	
		l l	
		Transport and Disposal of Asbestos Waste	
	4.8	Recordkeeping	17
5.0		to Inform – Notifications	19
		Annual Notification	
	5.2	Occupants	19
	5.3	Short-Term Workers and Contractors	19
6.0	Definit	ions	21
7.0	Acrony	yms	26

Appendices

<u>Current Asbestos Inspection Information</u>

- A Building Floor Plans
- B AHERA Inspection Assessment and Recommendations Summary (Based on Most Recent Inspection/Re-Inspection)
- C Management Planners General Recommendations
- D Current Inspection/Re-Inspection Report
- E Periodic Surveillance Forms

Training Information

- F Management Planners Training Records
- G Designated Persons Training Records
- H Employee Training Records

Forms

- I Blank Preventative Measures and Response Action Activities Form
- J Completed Preventative Measures and Response Action Activities Form
- K Blank Major/Minor Fiber Release Form
- L Completed Major/Minor Fiber Release Forms
- M Blank Cleaning Form
- N Completed Cleaning Forms
- O Blank Certificate of Worker's Acknowledgement Form
- P Completed Certificate of Worker's Acknowledgement Forms

Miscellaneous Information

- **Q** Annual Notifications
- R Previous AHERA Asbestos Management Plan

DISCLAIMER

In drafting this Asbestos Management Plan, the Management Planner has attempted to inspect all areas of any building or structure where asbestos might be located. In conducting each inspection, the Management Planner has relied on information provided by employees and/or agents of the school district. The Management Planner, therefore, disclaims any responsibility for failing to mention in the Management Plan any area or areas which remain unknown to the Management Planner for any of the following reasons:

- 1. Inaccessible areas such as structural voids, pipe chase and/or tunnel accesses which are nailed shut, covered over, or located under or behind heavy equipment (i.e. shop equipment, cabinets, etc.).
- 2. Sub-flooring or other materials located under existing floor covering including adhesives and mastics.
- 3. Any thermal system insulation which may be hidden under the outer pipe wrap.
- 4. Exterior material, structural materials, and building materials not covered under AHERA, which may be regulated by the National Emission Standards for Hazardous Air Pollutants (NESHAP) in event of renovation or demolition.
- 5. Areas behind wall resulting from remodeling or renovation.
- 6. Entire length of tunnel or crawl space due to significant contamination, presence of water, or insufficient head space.
- 7. Any material above ceiling not visually inspected due to ceiling construction, such as interlocking metal squares or panels.
- 8. Miscellaneous materials which may be present within the school, such as boiler gaskets and fittings, interior components of duct work and/or plenum work, kitchen exhaust hoods, etc.

The above list is not intended to be inclusive, but is representative of instances where detection of possible areas of asbestos contamination is outside the control of the Management Planner and could not be detected through standard inspection practices.

AHERA management plans apply only to certain assessable areas of school buildings, including interior areas, tunnels, crawlspaces, porticos, covered exterior hallways or walkways, and any portion of a mechanical system used to condition interior spaces. Most building materials located on exterior portions of the building and inaccessible interior areas of the building are not covered by this management plan; therefore, this Management Plan does not meet the

requirements of the National Emission Standard for Hazardous Air Pollutants (NESHAP), which requires that a thorough asbestos inspection, including selective demolition, be conducted prior to any renovation or demolition activity. Please contact Dayton Environmental Testing, LLC (DET) prior to the start of any renovation or demolition activity so that a thorough asbestos inspection can be performed.

Third-party use of this Management Plan shall be at their own risk. DET places no restrictions on the reproductions of this Management Plan, other than reproductions must be of the entire document to avoid the dissemination of out of context information.

DET makes no warranty or guarantee of its work product and/or professional opinion. DET does not assume liability for the use of any information, methods or materials contained herein, or for damages arising from such use. DET does not assume responsibility for any injury to individuals or property, or for any financial loss, sustained as a result of the use or application of this Management Plan.

1.0 INTRODUCTION

1.1 Background

The Clean Air Act of 1977 required the United States Environmental Protection Agency (USEPA) to develop standards to address the potential health aspects associated with adverse effects of asbestos exposure as an indoor contaminant. In October 1986 the USEPA promulgated the Asbestos Hazard Emergency Response Act (AHERA), which was signed into law by President Reagan.

The AHERA regulations required that all local education agencies conduct inspections of each school building that they lease, own, or otherwise use as a school building in order to identify all locations or friable and non-friable asbestos containing building materials (ACBM). The original inspections were required to have been completed prior to October 12, 1988.

Any building leased or acquired on or after October 12, 1988 that is to be used as a school building shall be inspected for friable and non-friable ACBM prior to use as a school building. In the event of an emergency use of a building that has not been inspected for ACBM, the building shall be inspected within 30 days after commencement of such use.

AHERA requirements are very comprehensive in scope. Schools are required to appoint a designated person who is trained to oversee asbestos activities within the school district and ensure compliance with this New Rule. These rules require that only accredited personnel are used by the schools to conduct inspection, develop Management Plans, design and carry out response action, and conduct surveillance of school buildings at six-month intervals; proper training and awareness for custodians, maintenance staff, and short-term workers; annual notifications to building occupants and parents; and maintenance of records satisfied. An annual updating of the plan is also required.

This document is the Management Plan for this school building and provides the information, recommendations, and responses required under the law. It was the intent of the authors who developed this plan to present a useful and meaningful text for the readers and users of the plan. A glossary of terms and acronyms that appear in the text of this plan are, therefore, provided to the reader. An index to the Management Plan is provided, also.

For further information regarding this Management Plan, feel free to contact your Local Educational Agency (LEA) Designated Person.

1.2 Contact Information

Table 1.2.1 - Local Education Agency and Sc	hool Information								
Local Education Agency: Carlisle Local Schools Telephone Number: (937) 746-0710									
Address: 724 Fairview Drive, Carlisle, Ohio 45005									
Name of School: Chamberlain Middle School	Telephone Number: (937) 746-3227								
Address: 720 Fairview Drive, Carlisle, Ohio 45005	County: Warren								

	Table 1.2.2 - Desi	gnated Person Info	ormation								
Name of Designated Person: Mr. James Branson Telephone Number: (937) 608-7											
Address: 724 Fairview Driv	ve, Carlisle, Ohio 45005										
Course Name:	Training Agency:	Date:	Hours of Training:								

Table 1.2.3 - Management Planner(s) Information											
Name: Michael B. Lee Telephone Number: (937) 751-7872											
Firm: Dayton Environmental Testing, LLC											
Address: 35 Compark Road, Suite 203, Dayton, Ohio 45459											
State of Accreditation: Ohio	Accreditation Number: ES34954										

By signing below, I confirm that I am fully accredited by the State of Ohio to carry out the functions of management planner and that I've completed an EPA-approved training course.

Management Planner's Signature: Date: October 14, 2016

1.3 School Building List

The following table provides information for each school building covered by this AHERA Management Plan:

	Table 1.3.1 - Scl	hool Building List		
Name of Building	Original Construction or Addition	Address	Construction Date(s)	ACBM* Status
Chamberlain Middle School	Original Construction and Additions	720 Fairview Drive, Carlisle, Ohio 45004	Unknown	Building has friable and non-friable ACBM and friable and non-friable suspected ACBM Assumed to be ACM

^{*}ACBM – Asbestos-Containing Building Material

1.4 <u>Designated Person Assurances/True and Correct Statement</u>

In accordance with 40 CFR ' 763.93(i) of the Environmental Protection Agency Asbestos-Containing Material in Schools regulation, the undersigned Local Education Agency (LEA) Designated Person (DP) hereby certifies that the following general responsibilities of the LEA under 40 CFR ' 763.84 have been or will be met:

- Ensure that the activities of any persons who perform inspections, re-inspections, and periodic surveillance, develop and update management plans, and develop and implement response actions, including operations and maintenance, are carried out in accordance with Part 763, Subpart E.
- Ensure that all custodial and maintenance employees are properly trained as required by Part 763, Subpart E and other applicable Federal and/or State regulations (e.g., the Occupational Safety and Health Administration asbestos standard for construction, the EPA worker protection rule, or applicable State regulations).
- 3. Ensure that workers and building occupants, or their legal guardians, are informed at least once each school year about inspections, response actions, and post-response action activities, including periodic re-inspection and surveillance activities that are planned or in progress.
- 4. Ensure that short-term workers (e.g., telephone repair workers, utility workers, or exterminators) who may come in contact with asbestos in a school are provided information regarding the locations for Asbestos-Containing Building Materials (ACBM) and suspected ACBM assumed to be Asbestos-Containing Materials (ACM).

^{**}ACM - Asbestos-Containing Material

- 5. Ensure that warning labels are posted in accordance with '40 CFR 763.95.
- 6. Ensure that management plans are available for inspection and notification of such availability has been provided as specified in the management plan under ' 40 CFR 763.93(g).
- 7. Designate a person to ensure that requirements under ' 763.84 are properly implemented and ensure that the designated person receives adequate training to perform duties assigned under ' 763.84. Such training shall provide, as necessary, basic knowledge of: health effects of asbestos; detection, identification, and assessment of ACM; options for controlling ACBM; asbestos management programs; relevant Federal and State regulations concerning asbestos, including those in Part 763, Subpart E and those of the Occupational Safety and Health Administration, U.S. Department of Transportation and the U.S. Environmental Protection Agency.
- 8. Consider whether any conflict of interest may arise from the inter-relationship among accredited personnel and whether that should influence the selection of accredited personnel to perform activities under Part 763, Subpart E.

Name of Designated Person:		
Designated Person's Signature:	Da	ıte:

1.5 Evaluation of Resources

The following resources are necessary for the school district to comply with the requirements under AHERA:

- A person or persons to conduct periodic surveillance activities
- Two-hour awareness training of all maintenance and custodial employees
- Additional 14-hour training and medical clearances for employees that will be involved in the implementation of operations and maintenance activities, and will respond to minor fiber release episodes
- Accredited asbestos inspector/management planner
- Accredited asbestos project designer, if removal, encapsulation, or enclosure of ACBM is necessary
- Accredited abatement contractor and abatement workers if removal, repair, encapsulation, enclosure, and operations and maintenance activities (not conducted by school personnel) of ACBM is necessary
- Operations & Maintenance Budget

- Personal Protection Budget
- Costs associated with future re-inspections

2.0 INITIAL INSPECTION, RE-INSPECITONS, AND PERIODIC SURVIELLANCES

2.1 Initial Inspection

DET could not determine the date of the initial inspection. The previous re-inspection was dated August 26, 2013.

2.2 Re-Inspections

AHERA requires that at least once every three years after a management plan has been in effect, a re-inspection must be made by an accredited inspector of all friable and non-friable known or assumed ACBM in each school building that the LEA leases, owns, or otherwise uses as a school building (40 CFR ' 763.85(b)(1)-(2)).

 The next 3-year re-inspection must be completed no later than October 2019

2.3 Periodic Surveillances

At least once every six (6) months after a management plan is in place, the LEA shall conduct periodic surveillance in the school that contains ACBM or assumed to contain ACM. The person conducting periodic surveillance shall visually inspect all areas in the school that have been identified in the management plan as having ACBM, record the date of surveillance, his/her name, and any changes in the condition of the materials and submit the record to the LEA Designated Person for inclusion in the management plan. The periodic surveillances will be conducted in accordance with the following schedule:

1st periodic surveillance due: April 2017
 2nd periodic surveillance due: October 2018
 3rd periodic surveillance due: April 2018
 4th periodic surveillance due: October 2019
 5th periodic surveillance due: April 2019

3.0 RESPONSE ACTIONS

3.1 Selecting a Response Action or Other Action

AHERA requires that an accredited management planner recommend an appropriate response action for all areas of thermal system insulation (TSI) and friable ACBM remaining in the school. The final decision, on which action should be taken, however, rests with the LEA.

AHERA identifies five possible response actions for managing asbestos in schools, as listed below. Activities which create a high probability that ACBM will be damaged or weakened to such an extent that it would be rendered friable are also considered response actions. Small scale, short duration activities are not considered response actions.

- Operations and Maintenance (O&M) Program This is a program of work practices designed to maintain friable ACBM in good condition and ensure cleanup of asbestos fibers previously released. An effective O&M program can prevent further release by minimizing and controlling friable ACBM disturbance or damage. An O&M program is not appropriate as an initial response action for any damaged or significantly damaged material.
- **Repair** This involves returning damaged ACBM to an undamaged condition or to an intact state by replacing limited sections or patching damaged areas.
- Encapsulation This involves the treatment of ACBM with a material that surrounds or embeds asbestos fibers in an adhesive matrix to prevent the release of fibers. The encapsulant either creates a membrane over the surface (bridging encapsulant) or penetrates the material and binds its components together (penetrating encapsulant). Both types of encapsulants are applied to the material surface using airless spray equipment at low pressure to reduce release of fibers during the application.
- Enclosure This involves creating an airtight, impermeable, permanent barrier around ACBM to prevent the release of asbestos fibers into the air. The barrier is typically attached physically or sprayed on. For example, materials such as PVC or corrugated metal may be fastened around insulated piping, or a barrier may be constructed around asbestos fireproofing on structural members by spraying material that cures into a hard shell.
- Removal This involves the taking out or the stripping of substantially all ACBM from a damaged area, a functional space, or a homogeneous area in a school building.

Under AHERA, the response action to be taken must be "sufficient to protect human health and the environment." Once it is determined which response actions meet these criteria, the LEA may choose the action that is the "least burdensome." ACBM is reassessed and recommended response actions reviewed every three years as part of the re-inspection process.

The LEA is required to implement an O&M program whenever any friable ACBM is present or assumed to be present in a building.

Response actions other than small-scale, short-duration repairs must be designed and conducted by an accredited Asbestos Hazard Abatement Project Designer.

To determine if a response action is required and, if so, what response actions are available to the School District to address damaged ACBM or the prevention of damage to friable ACBM in the school buildings, the following seven Physical Assessment Categories will be used:

Category	Description	Response Action Options
1	Damaged or significantly damaged thermal system insulation	 Repair the damaged area Remove the damaged material if it is not feasible, due to technological factors, to repair the damage Maintain all thermal system insulation ACM and its covering in an intact state and undamaged condition
2	Damaged friable surfacing ACM	EncapsulateEncloseRemoveRepair
3	Significantly damaged friable surfacing ACM	 Immediately isolate the functional space and restrict access, unless isolation is not necessary to protect human health and the environment Remove the material in the functional space or, depending upon whether enclosure or encapsulation would be sufficient to protect human health and the environment, enclose or encapsulate.
4	Damaged or significantly damaged friable miscellaneous ACM	 Immediately isolate the functional space and restrict access, unless isolation is not necessary to protect human health and the environment Remove the material in the functional space or, depending upon whether enclosure or encapsulation would be sufficient to protect human health and the environment, enclose or encapsulate.

Category	Description	Response Action Options
5	ACBM with a potential for damage	 At least implement an Operations and Maintenance (O&M) program
6	ACBM with a potential for significant damage	 Implement an O&M program Institute preventative measures appropriate to eliminate the reasonable likelihood that the ACBM or its covering will become significantly damaged, deteriorated, or delaminated Remove or enclose the material as soon as possible if appropriate preventative measures cannot be effectively implemented Consider isolating the area and restricting access to the ACBM if necessary to avoid an imminent and substantial endangerment to human health or the environment
7	Any remaining friable ACBM or friable suspected ACBM	Should at least implement an Operations and Maintenance (O&M) program

3.2 Completion of Response Actions

Upon the conclusion of any response action, an accredited person designated by the school district will perform final clearance activities within each functional space where the response action was completed, to determine whether the action has been properly completed. Final clearance activities include both a visual inspection and final air sampling and analysis.

 Visual Inspection - A visual inspection involves visually examining the asbestos removal area for evidence that the abatement has been successfully completed, including thorough clean-up. The inspection should be conducted as rigorously as possible, with all spaces and surfaces where the abatement was conducted being extensively examined for residual ACBM debris.

The presence of any visible residue on surfaces within the abatement area indicates a need for additional cleaning of the surfaces. Only after visual inspection clearance has been completed may final air sampling be done. The results of the visual inspection shall be documented and signed by the person conducting the visual inspection. If an area passes visual inspection but then fails to meet air sampling and analysis requirements after that inspection, the site must be re-cleaned and an additional visual inspection be conducted to detect any material that may have been uncovered or released during re-cleaning.

• Final Air Sampling and Analysis - Section 763.90 of the AHERA Rule requires that the LEA accomplish final air sampling and analysis of all removal, encapsulation, or enclosure projects by using the transmission electron

microscopy (TEM) method, unless the project involves no more than 160 square feet or 260 linear feet of ACBM, in which case phase contrast microscopy (PCM) may be used. Note that no final air clearance is required for small-scale, short-duration O&M projects.

Sampling operations for airborne asbestos following an asbestos abatement action must be performed by qualified individuals completely independent of the abatement contractor to avoid possible conflict of interest. EPA recommends that the LEA obtain professional assistance to perform the sampling and analysis.

Response Action documentation is kept in an abatement project manual that is specific to the particular abatement activity. The following list is of the response actions conducted in the building since the inception of AHERA. Small scale short duration activities are also included on this list for completeness, even though they are not considered response actions.

4.0 OPERATIONS AND MAINTENANCE

4.1 Plan for Operations and Maintenance (O&M)

All maintenance and custodial staff who work in buildings that contain ACM or assumed ACBM have received the required two-hour Awareness Training. In addition, maintenance and custodial staff whose duties may cause them to come into contact with asbestos-containing materials have received an additional Fourteen Hours Training, as specified in Paragraph 763.92 (a) (2).

The School District has made its decision that its employees will only be involved with Small-scale, Short Duration Projects.

The School District ensures that the following procedures will be followed for any O&M Activities that disturb friable ACBM:

- Restrict entry into the area by persons other than those necessary to perform the maintenance project, either by physically isolating the area or by scheduling;
- Post signs to prevent entry by unauthorized persons;
- Shut off or temporarily modify the air-handling system and restrict other sources of air movement;
- Use work practices or other controls such as wet methods, protective clothing, HEPA vacuums, mini-enclosures and glove bags as necessary to inhibit the spread of any released fibers;
- Clean all fixtures or other components in the immediate work area;
- Place the asbestos debris and other cleaning material in a sealed, leak-tight container.

The School District intends to comply with the provisions of Appendix A to Subpart E of 40 CFR Part 763 when performing small-scale, short duration O&M activities. The School District also intends to comply with all applicable EPA, OSHA, and Industrial Commission of Ohio worker protection regulations. The School District is responsible for implementing a medical surveillance program and respiratory protection program. Additionally, the School District shall provide the proper personal protective equipment to each staff member performing small-scale, short duration O&M activities.

4.2 Cleaning Procedures

Initial cleaning is required at least once of all areas in a school building where friable ACBM, damaged or significantly damaged thermal system insulation ACM, or friable assumed ACBM are present following inspection of the building and prior to the initiation of any response action, other than O&M activities or repair. Initial cleaning of these

areas will be performed by maintenance and custodial staff who have received the Two-Hour Awareness Training.

The following work practices are established for these cleaning activities:

- Avoid bumping pipes, walls, and other surfaces with brooms, mops, vacuum cleaners, and other cleaning equipment.
- Do not use dry brooms, mops, dust cloths or standard vacuum cleaners, which will simply re-suspend fibers.
- All dusting and mopping shall be conducted using wet cleaning techniques (mops or cloths dampened with water or a dust suppressant) or with vacuum cleaners equipped with HEPA filters:
- All curtains, books, upholstered furniture, carpets, and other irregular surfaces shall be cleaned with a HEPA-vacuum cleaner.
- All non-carpeted floors shall be wet-mopped, and all other horizontal surfaces such as the tops of light fixtures and file cabinets shall be wiped with damp cloths or HEPA-vacuumed.
- Spray (mist) bottles of water or a dust-suppressant shall be used to keep the mops and cloths damp.
- Cleaning materials (mop heads, cloths, and HEPA filters) shall be washed after each cleaning; when changed these materials must be discarded as asbestos waste and placed in 6-mil plastic bags, the bags sealed and labeled: "DANGER CONTAINS ASBESTOS FIBERS AVOID CREATING DUST CANCER AND LUNG DISEASE HAZARD," and the bags deposited in a landfill approved by Ohio EPA to accept asbestos waste. Small quantities of waste could also be stored in <u>labeled</u> drums or other durable containers, in secured areas on-site, and a disposal company could then transport the waste to an appropriate landfill periodically.
- HEPA filters should be removed from vacuum cleaners with great care. Consult
 manufacturer's instructions for filter removal. Workers should wear at least airpurifying respirators and shall mist the filters with water as they are removed.
- Ladders, mops, buckets, vacuum cleaners, and all cleaning equipment shall be washed or wiped with damp cloths when the cleaning is finished.
- Whenever changing filters in the HVAC system of building containing friable ACM, the filters must be misted with water or amended water as they are removed, placed in plastic bags, sealed, and discarded as asbestos waste. Worker should wear at least an air-purifying respirator.

4.3 Housekeeping Preventative Measures

- Vacuuming Where vacuuming methods are selected, HEPA filtered vacuuming
 equipment must be used and emptied in a manner that minimizes the reentry of
 asbestos into the workplace.
- Waste Disposal Asbestos waste, scrap, debris, bags, containers, equipment, and contaminated clothing consigned for disposal shall be collected and disposed of in sealed, labeled, and impermeable bags or other closed, labeled, impermeable containers.
- Care of Asbestos-Containing Flooring Material All vinyl and asphalt flooring material shall be maintained in accordance with the following work practices unless it is demonstrated that the material does not contain asbestos:
 - Sanding of flooring material is prohibited.
 - Stripping of finishes shall be conducted using low-abrasion pads at a speed lower than 300 rpm and wet methods.
 - Burnishing or dry buffing may be used only on flooring which has sufficient finish so that the pad cannot contact the flooring material.
- Dust and debris in an area containing accessible thermal system insulation or surfacing material, or visibly deteriorated ACM:
 - Shall not be dusted, swept dry or vacuumed without using a HEPA filter.
 - Shall be promptly cleaned up and disposed if in leak-tight containers.

4.4 Other Preventative Measures

Employees shall be informed of the following activities that are prohibited when asbestos-containing materials are involved:

- Not to drill holes in asbestos-containing materials.
- Not to hang plants or pictures on structures covered with asbestos-containing materials.
- Not to sand asbestos-containing floor tile.
- Not to damage asbestos-containing materials such as pipe wrap while moving furniture or other objects.
- Not to install curtains, drapes, or dividers in such a way that they damage asbestos-containing materials.
- Not to dust floors, ceilings, moldings or other surfaces in asbestos-contaminated environments with a dry brush or sweep with a dry broom.
- Not to use an ordinary vacuum cleaner to clean up asbestos-containing debris.

- Not to remove ceiling-tiles below asbestos-containing materials without wearing the proper respiratory protection, clearing the area of other people and observing asbestos removal waste disposal procedures.
- Not to remove ventilation system filters dry.
- Not to shake ventilation system filters.

4.5 Maintenance Activities

- Small-scale, Short Duration activities (projects involving 3 square feet or less or 3 linear feet or less), as defined in Appendix B to Subpart E of 40 CFR Part 763⁵, will be performed only by those maintenance and custodial staff who have received the sixteen hours of training. Work practice procedure described above will be followed as indicated before; these projects will be limited in scope, dealing primarily with minor repairs of materials, which do not require removal.
- Large projects (projects requiring more than three square feet or three linear feet)
 will be conducted by outside contractors (utilizing fully trained and accredited
 workers, project designers, and contractor supervisors). Air clearance and site
 inspection by the LEA will be made following these projects for the purpose of
 determining if the action has been properly completed.

4.6 Fiber Release Episodes

Custodial and maintenance workers must report to the LEA Designated Person the presence of asbestos debris on the floor, water or physical damage to the ACM, or any other evidence of possible fiber release. Note that fiber release episodes can also occur during maintenance or renovation project.

Each fiber release episode must be documented and included in the updated management plan.

- Minor Episodes (involving the falling or dislodging of 3 square or linear feet or less of friable ACBM) -Only maintenance and custodial staff who have received the sixteen hours of training will be utilized using standard wet cleaning and HEPA vacuuming techniques described above; these personnel will follow the Small-scale, Short duration guidelines outlined in Appendix B to Subpart E of 40 CFR Part 763.
- Major Episodes (involving the falling or dislodging of more than 3 square or linear feet of friable ACBM) If more than 3 square feet of surfacing ACM or more than 3 linear feet of thermal system ACM delaminates or dislodges from its substrate, the episode must be considered major. A large breach in containment barrier for a maintenance or abatement project should also be considered a major episode. Should major fiber release episodes occur, the following procedures shall be immediately implemented:

- Restrict entry into the area and post signs to prevent entry into the area by persons other than those necessary to perform the response action
- Shut off, or temporarily modify, the air-handling system to prevent the distribution of fibers to other areas in the building
- The response action for any major fiber release episode must be designed by persons accredited to design response actions and conducted by persons accredited to conduct response actions

Only accredited project designers and contractors will be utilized in the event of a major fiber release episode. Air clearance and site inspection by the LEA will be made for the purpose of determining if the action has been properly completed.

4.7 Transport and Disposal of Asbestos Waste

The School District intends to comply with the provisions of Appendix D to Subpart E of 40 CFR Part 763 regarding the transport and disposal of asbestos waste. A chain-of-custody recordkeeping procedure will be utilized to assure proper containerization, transport, and disposal of asbestos waste.

4.8 Recordkeeping

Section 763.84 of CFR Part 763 required that all schools ensure that (1) inspections, reinspections, periodic surveillance, and response action activities are properly carried out; (2) custodial and maintenance employees are properly trained; (3) workers and building occupants are informed each year about inspections, response actions, and post-response action activities, including re-inspection and periodic surveillance; (4) short-term workers (e.g. telephone repair workers, and pest control operators) who may come into contact with asbestos in a school are provided information about locations of asbestos containing building material; (5) warning labels are posted as required; and (6) management plans are available for review, and that parent, teacher, and employee organizations are notified of the availability of the plan. Extensive records are required to be kept to support compliance with these regulations.

Under 40 CFR ' 763.94(h), for each major and minor fiber release episode occurring as a result of operations and maintenance activities under 40 CFR ' 763.91(f), the asbestos management plan must include a record of the following information: date and location of the episode, method of repair, preventive measure or response action taken, and if ACBM is removed, the name and location of the storage and disposal site of the ACM.

The Preventative Measures and Response Action Activities form will be used to document the name, signature and accreditation number of the persons performing major asbestos activities, copies of state accreditations, start and completion date, location where activity occurred, description of preventative measure used, and name and location of disposal site, if ACBM was removed.

Following a response to a fiber release episode, a Preventative Measures and Response Action Activities Report form will be completed and placed under Appendix K of this Management Plan.

5.0 PLAN TO INFORM - NOTIFICATIONS

5.1 Annual Notification

AHERA requires, at least once each school year, the LEA must notify in writing parent, teacher, and employee organizations of the availability of the AMP and must include in the AMP, a description of the steps taken to notify such organizations, and a dated copy of the notification. In the absence of any such organizations for parents, teachers, or employees, the LEA must provide written notice to that relevant group of the availability of the AMP and must include in the AMP a description of the steps taken to notify such groups, and a dated copy of the notification. Copies of these letters shall be kept in Appendix D.

5.2 Occupants

AHERA requires the LEA to take steps to inform workers and building occupants, or their legal guardians, about inspections, re-inspections, response actions, and post-response action activities, including periodic re-inspection and surveillance activities that are planned or in progress. Under 40 CFR ' 763.84(c), the LEA must inform them about these activities at least once each school year.

As applicable with AHERA, OSHA, and other regulations, workers and building occupants will also be notified about planned or ongoing inspections, periodic surveillances, response actions and post-response action activities in the respective school buildings.

Warning labels are to be attached immediately adjacent to any friable and non-friable ACBM and assumed ACBM located in routine maintenance areas of each school building.

The labels shall be prominently displayed in a readily visible location and remain posted until the ACBM is abated. The label will be in print of large size or bright color and read:

CAUTION: ASBESTOS. HAZARDOUS. DO NOT DISTURB WITHOUT PROPER TRAINING AND EQUIPMENT.

5.3 Short-Term Workers and Contractors

Contactors entering the school property and conducting work on the interior of the buildings will be required to review the Management Plan prior to starting work at the site to assure that ACBM will not be damaged during work activities. The contractor will be required to sign a "Certificate of Worker's Acknowledgement" form located in Appendix D acknowledging they have reviewed the Management Plan and that their activities will not disturb ACBM in any of the buildings. Completed Certificate of

Worker's Acknowledgement forms will be placed in Appendix J of this Management Plan. If ACBM is required to be disturbed to fulfill the contractor scope of work, the designed person should be notified prior to the start of work.

6.0 DEFINITIONS

Unless otherwise noted with an asterisk (*), the following definitions contained in this Glossary can be found under 40 CFR ' 763.83:

Act means the Toxic Substances Control Act (TSCA), 15 U.S.C. 2601, et seq.

Accessible when referring to asbestos-containing material (ACM) means that the material is subject to disturbance by school building occupants or custodial or maintenance personnel in the course of their normal activities.

Accredited or accreditation when referring to a person or laboratory means that such person or laboratory is accredited in accordance with section 206 of Title II of the Act.

Air erosion means the passage of air over friable asbestos-containing building material (ACBM) which may result in the release of asbestos fibers.

Asbestos means the asbestiform varieties of: Chrysotile (serpentine); crocidolite (riebeckite); amosite (cummingtonitegrunerite); anthophyllite; tremolite; and actinolite.

Asbestos-containing material (ACM) when referring to school buildings means any material or product which contains more than 1 percent asbestos.

Asbestos-containing building material (ACBM) means surfacing ACM, thermal system insulation ACM, or miscellaneous ACM that is found in or on interior structural members or other parts of a school building.

Asbestos debris means pieces of ACBM that can be identified by color, texture, or composition, or means dust, if the dust is determined by an accredited inspector to be ACM.

Damaged friable miscellaneous ACM means friable miscellaneous ACM which has deteriorated or sustained physical injury such that the internal structure (cohesion) of the material is inadequate or, if applicable, which has delaminated such that its bond to the substrate (adhesion) is inadequate or which for any other reason lacks fiber cohesion or adhesion qualities. Such damage or deterioration may be illustrated by the separation of ACM into layers; separation of ACM from the substrate; flaking, blistering, or crumbling of the ACM surface; water damage; significant or repeated water stains, scrapes, gouges, mars or other signs of physical injury on the ACM. Asbestos debris originating from the ACBM in question may also indicate damage.

Damaged friable surfacing ACM means friable surfacing ACM which has deteriorated or sustained physical injury such that the internal structure (cohesion) of the material is inadequate or which has delaminated such that its bond to the substrate (adhesion) is

inadequate, or which, for any other reason, lacks fiber cohesion or adhesion qualities. Such damage or deterioration may be illustrated by the separation of ACM into layers; separation of ACM from the substrate; flaking, blistering, or crumbling of the ACM surface; water damage; significant or repeated water stains, scrapes, gouges, mars or other signs of physical injury on the ACM. Asbestos debris originating from the ACBM in question may also indicate damage.

Damaged or significantly damaged thermal system insulation ACM means thermal system insulation ACM on pipes, boilers, tanks, ducts, and other thermal system insulation equipment where the insulation has lost its structural integrity, or its covering, in whole or in part, is crushed, water-stained, gouged, punctured, missing, or not intact such that it is not able to contain fibers. Damage may be further illustrated by occasional punctures, gouges or other signs of physical injury to ACM; occasional water damage on the protective coverings/jackets; or exposed ACM ends or joints. Asbestos debris originating from the ACBM in question may also indicate damage.

Designated Person means a person appointed by the Local Education Agency (LEA), under 40 CFR ' 763.84 (g), who is trained to ensure the proper implementation of AHERA in school buildings. *

Encapsulation means the treatment of ACBM with a material that surrounds or embeds asbestos fibers in an adhesive matrix to prevent the release of fibers, as the encapsulant creates a membrane over the surface (bridging encapsulant) or penetrates the material and binds its components together (penetrating encapsulant).

Enclosure means an airtight, impermeable, permanent barrier around ACBM to prevent the release of asbestos fibers into the air.

Fiber release episode means any uncontrolled or unintentional disturbance of ACBM resulting in visible emission.

Friable when referring to material in a school building means that the material, when dry, may be crumbled, pulverized, or reduced to powder by hand pressure, and includes previously non-friable material after such previously non-friable material becomes damaged to the extent that when dry it may be crumbled, pulverized, or reduced to powder by hand pressure.

Functional space means a room, group of rooms, or homogeneous area (including crawl spaces or the space between a dropped ceiling and the floor or roof deck above), such as classroom(s), a cafeteria, gymnasium, hallway(s), designated by a person accredited to prepare management plans, design abatement projects, or conduct response actions.

High-efficiency particulate air (HEPA) refers to a filtering system capable of trapping and retaining at least 99.97 percent of all monodispersed particles 0.3 µm in diameter or larger.

Homogeneous area means an area of surfacing material, thermal system insulation material, or miscellaneous material that is uniform in color and texture.

Local education agency (LEA) means: (1) Any local educational agency as defined in section 198 of the Elementary and Secondary Education Act of 1965 (20 U.S.C. 3381). (2) The owner of any nonpublic, nonprofit elementary, or secondary school building. (3) The governing authority of any school operated under the defense dependent's education system provided for under the Defense Dependents' Education Act of 1978 (20 U.S.C. 921, et seq.).

Miscellaneous ACM means miscellaneous material that is ACM in a school building.

Miscellaneous material means interior building material on structural components, structural members or fixtures, such as floor and ceiling tiles, and does not include surfacing material or thermal system insulation.

Non-friable means material in a school building which when dry may not be crumbled, pulverized, or reduced to powder by hand pressure.

Operations and maintenance program means a program of work practices to maintain friable ACBM in good condition, ensure clean up of asbestos fibers previously released, and prevent further release by minimizing and controlling friable ACBM disturbance or damage.

Phase contrast microscopy (PCM) refers to the procedure outlined in NIOSH Method 7400 for the evaluation of fibers in air samples.*

Polarized light microscopy (PLM) refers to the method outlined in 40 CFR ' 763, Appendix E to Subpart E, for the identification of asbestos in bulk samples.*

Potential damage means circumstances in which: (1) Friable ACBM is in an area regularly used by building occupants, including maintenance personnel, in the course of their normal activities. (2) There are indications that there is a reasonable likelihood that the material or its covering will become damaged, deteriorated, or delaminated due to factors such as changes in building use, changes in operations and maintenance practices, changes in occupancy, or recurrent damage.

Potential significant damage means circumstances in which: (1) Friable ACBM is in an area regularly used by building occupants, including maintenance personnel, in the course of their normal activities. (2) There are indications that there is a reasonable

likelihood that the material or its covering will become significantly damaged, deteriorated, or delaminated due to factors such as changes in building use, changes in operations and maintenance practices, changes in occupancy, or recurrent damage. (3) The material is subject to major or continuing disturbance, due to factors including, but not limited to, accessibility or, under certain circumstances, vibration or air erosion.

Preventive measures means actions taken to reduce disturbance of ACBM or otherwise eliminate the reasonable likelihood of the material's becoming damaged or significantly damaged.

Removal means the taking out or the stripping of substantially all ACBM from a damaged area, a functional space, or a homogeneous area in a school building.

Repair means returning damaged ACBM to an undamaged condition or to an intact state so as to prevent fiber release.

Response action means a method, including removal, encapsulation, enclosure, repair, operations and maintenance, that protects human health and the environment from friable ACBM.

Routine maintenance area means an area, such as a boiler room or mechanical room, that is not normally frequented by students and in which maintenance employees or contract workers regularly conduct maintenance activities.

School means any elementary or secondary school as defined in section 198 of the Elementary and Secondary Education Act of 1965 (20 U.S.C. 2854).

School building means: (1) Any structure suitable for use as a classroom, including a school facility such as a laboratory, library, school eating facility, or facility used for the preparation of food. (2) Any gymnasium or other facility which is specially designed for athletic or recreational activities for an academic course in physical education. (3) Any other facility used for the instruction or housing of students or for the administration of educational or research programs. (4) Any maintenance, storage, or utility facility, including any hallway, essential to the operation of any facility described in this definition of "school building" under paragraphs (1), (2), or (3). (5) Any portico or covered exterior hallway or walkway. (6) Any exterior portion of a mechanical system used to condition interior space.

Significantly damaged friable miscellaneous ACM means damaged friable miscellaneous ACM where the damage is extensive and severe. Significantly damaged friable surfacing ACM means damaged friable surfacing ACM in a functional space where the damage is extensive and severe.

State means a State, the District of Columbia, the Commonwealth of Puerto Rico, Guam, American Samoa, the Northern Marianas, the Trust Territory of the Pacific Islands, and the Virgin Islands.

Surfacing ACM means surfacing material that is ACM. Surfacing material means material in a school building that is sprayed-on, troweled-on, or otherwise applied to surfaces, such as acoustical plaster on ceilings and fireproofing materials on structural members, or other materials on surfaces for acoustical, fireproofing, or other purposes.

Thermal system insulation (TSI) means material in a school building applied to pipes, fittings, boilers, breeching, tanks, ducts, or other interior structural components to prevent heat loss or gain, or water condensation, or for other purposes.

Thermal system insulation ACM means thermal system insulation that is ACM.

Transmission electron microscopy (TEM) refers to the method outlined in 40 CFR '763, Appendix A to Subpart E, for the identification of asbestos in air samples.* Vibration means the periodic motion of friable ACBM which may result in the release of asbestos fibers.

7.0 ACRONYMS

ACM -Asbestos-containing material

ACBM -Asbestos-containing building material

AHERA - Asbestos Hazard Emergency Response Act

DOT -Department of Transportation

DP -AHERA Designated Person

EPA -U.S. Environmental Protection Agency

HEPA -High-efficiency particulate air

LEA -Local Education Agency

NIOSH -National Institute for Occupational Safety and Health

NIST -National Institute of Standards and Technology

NVLAP -National Voluntary Laboratory Accreditation Program

O&M -Operations and maintenance


OSHA -Occupational Safety and Health Administration

PCM -Phase contrast microscopy

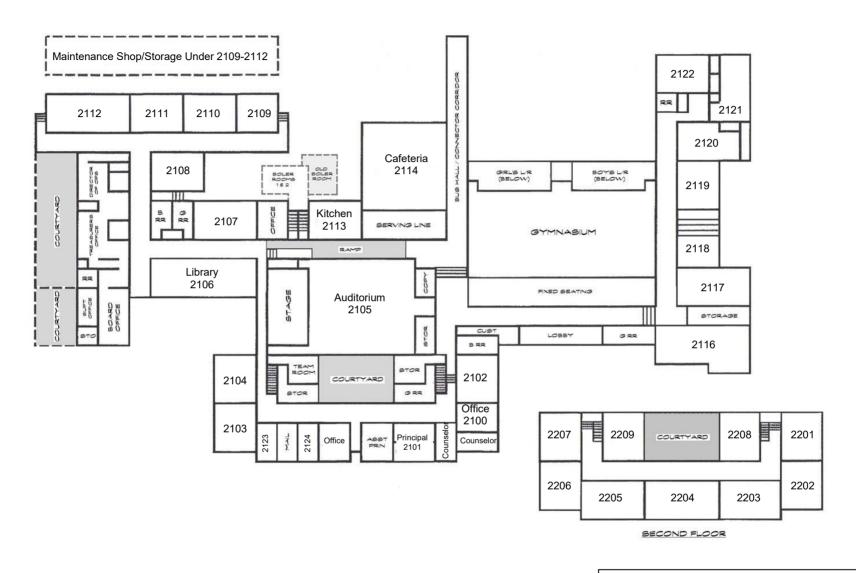
PLM -Polarized light microscopy

TEM -Transmission electron microscopy

TSI -Thermal system insulation



BUILDING FLOOR PLANS



The use of this building floor plan is intended to determine the locations of functional spaces as described on the AHERA Re-Inspection Assessment and Recommendations Summary included in Attachment B of the Inspection/Management Plan Report. This summary includes: the type, description, location, estimated quantity, friability, current condition, potential for damage, and recommend response actions, if any, for each friable and non-friable known or assumed ACBM within the building.

Building Floor Plans Chamberlain Middle School

PAGE

1

OF

720 Fairview Drive, Carlisle, Ohio 45005

Description: 1st Floor and 2nd Floors


Project #: 16-068-001

Date: October 14, 2016

PA

35 Compark Road, Suite 203
Dayton, Ohio 45459
(937) 751-7872

www.daytontesting.com



AHERA INSPECTION ASSESSMENT AND RECOMMENDATIONS SUMMARY



Chamberlain Middle School 720 Fairview Drive Carlisle, Ohio 45005 October 14, 2016

Type: M = Miscellaneous, T = Thermal Systems Insulation, S = Surfacing Condition: ND = No Damage, D = Damage, D = Damage Potential for Damage: NPD = No Potential for Damage, PD = Potential for Significant Damage

				А	CM Assessn	nent		F	Resp∈	onse .	Actio	n						
HA#	Building	Addition	Material	Color/Description	Type	Functional Space	Quantity	Unit	Asbestos Determination	Friability	Current Condition	Potential for Damage	Category	Repair	Remove	Encapsulate	Isolate Area	0&M
2	Main Building	Original Construction	2' X 4' Acoustical Ceiling Tile	White and Gray, Various Patterns	М	130	2,000	Square Feet	Non-ACBM	Friable	*NA	*NA	*NA			T	T	П
2	Main Building	Original Construction	2' X 4' Acoustical Ceiling Tile	White and Gray, Various Patterns	М	2100, 2101, and Counselor	1,500	Square Feet	Non-ACBM	Friable	*NA	*NA	*NA					
3	Main Building	Original Construction	Carpet Mastic	Various Colors	М	2100, 2101, and Counselor	1,500	Square Feet	Assumed ACBM	Non-Friable	*NA	*NA	*NA					
4	Main Building	Original Construction	9" X 9" Floor Tile and Associated Mastic	Various Colors	М	2100, 2101, and Counselor	1,500	Square Feet	Assumed ACBM	Non-Friable	*NA	*NA	*NA			\perp	╧	Ш
19	Main Building	Original Construction	Drywall/Joint Compound	White	М	2100, 2101, and Counselor	300	Square Feet	Assumed ACBM	Friable	ND	PD	5				╧	✓
2	Main Building	Original Construction	2' X 4' Acoustical Ceiling Tile	White and Gray, Various Patterns	М	2102	560	Square Feet	Non-ACBM	Friable	*NA	*NA	*NA			\bot	\perp	Ш
3	Main Building	Original Construction	Carpet Mastic	Various Colors	М	2102	560	Square Feet	Assumed ACBM	Non-Friable	*NA	*NA	*NA	Ц		\bot	\perp	Ш
4	Main Building	Original Construction	9" X 9" Floor Tile and Associated Mastic	Various Colors	М	2102	560	Square Feet	Assumed ACBM	Non-Friable	*NA	*NA	*NA			\perp	╧	Ш
15	Main Building	Original Construction	Hard Plaster	Various Colors	S	2102	1,500	Square Feet	Assumed ACBM	Friable	ND	PD	5				╧	✓
2	Main Building	Original Construction	2' X 4' Acoustical Ceiling Tile	White and Gray, Various Patterns	М	2103	560	Square Feet	Non-ACBM	Friable	*NA	*NA	*NA				╧	Ш
3	Main Building	Original Construction	Carpet Mastic	Various Colors	М	2103	560	Square Feet	Assumed ACBM	Non-Friable	*NA	*NA	*NA	Ц		\bot	\perp	Ш
4	Main Building	Original Construction	9" X 9" Floor Tile and Associated Mastic	Various Colors	М	2103	560	Square Feet	Assumed ACBM	Non-Friable	*NA	*NA	*NA			_	╧	Ш
15	Main Building	Original Construction	Hard Plaster	Various Colors	S	2103	1,500	Square Feet	Assumed ACBM	Friable	ND	PD	5			_	╧	✓
2	Main Building	Original Construction	2' X 4' Acoustical Ceiling Tile	White and Gray, Various Patterns	М	2104	560	Square Feet	Non-ACBM	Friable	*NA	*NA	*NA			\bot	\perp	Ш
3	Main Building	Original Construction	Carpet Mastic	Various Colors	М	2104	560	Square Feet	Assumed ACBM	Non-Friable	*NA	*NA	*NA	Ц		\perp	\perp	Ш
4	Main Building	Original Construction	9" X 9" Floor Tile and Associated Mastic	Various Colors	М	2104	560	Square Feet	Assumed ACBM	Non-Friable	*NA	*NA	*NA	Щ		\perp	\perp	Ш
15	Main Building	Original Construction	Hard Plaster	Various Colors	S	2104	1,500	Square Feet	Assumed ACBM	Friable	ND	PD	5	Ш		\perp	1	~
2	Main Building	Original Construction	2' X 4' Acoustical Ceiling Tile	White and Gray, Various Patterns	М	2107	860	Square Feet	Non-ACBM	Friable	*NA	*NA	*NA			\perp	╧	Ш
3	Main Building	Original Construction	Carpet Mastic	Various Colors	М	2107	860	Square Feet	Assumed ACBM	Non-Friable	*NA	*NA	*NA					



Chamberlain Middle School 720 Fairview Drive Carlisle, Ohio 45005 October 14, 2016

Type: M = Miscellaneous, T = Thermal Systems Insulation, S = Surfacing Condition: ND = No Damage, D = Damage, D = Damage Potential for Damage: NPD = No Potential for Damage, PD = Potential for Significant Damage

				Homogenous Area (H	IA)					А	CM Assessn	nent		Response Action					
HA#	Building	Addition	Material	Color/Description	Туре	Functional Space	Quantity	Unit	Asbestos Determination	Friability	Current Condition	Potential for Damage	Category	Repair	Remove	Encapsulate Enclose	Isolate Area	O&M	
4	Main Building	Original Construction	9" X 9" Floor Tile and Associated Mastic	Various Colors	М	2107	860	Square Feet	Assumed ACBM	Non-Friable	*NA	*NA	*NA			T	Γ	П	
19	Main Building	Original Construction	Drywall/Joint Compound	White	М	2107	300	Square Feet	Assumed ACBM	Friable	ND	PD	5					✓	
2	Main Building	Original Construction	2' X 4' Acoustical Ceiling Tile	White and Gray, Various Patterns	М	2108	715	Square Feet	Non-ACBM	Friable	*NA	*NA	*NA						
4	Main Building	Original Construction	9" X 9" Floor Tile and Associated Mastic	Various Colors	М	2108	715	Square Feet	Assumed ACBM	Non-Friable	*NA	*NA	*NA					Ц	
15	Main Building	Original Construction	Hard Plaster	Various Colors	S	2108	715	Square Feet	Assumed ACBM	Friable	ND	PD	5					✓	
3	Main Building	Original Construction	Carpet Mastic	Various Colors	М	2109	575	Square Feet	Assumed ACBM	Non-Friable	*NA	*NA	*NA		\bot	\perp	\perp	Ц	
4	Main Building	Original Construction	9" X 9" Floor Tile and Associated Mastic	Various Colors	М	2109	575	Square Feet	Assumed ACBM	Non-Friable	*NA	*NA	*NA		\perp	\perp	<u> </u>	Ц	
5	Main Building	Original Construction	Cove Base Mastic	Various Colors	М	2109	50	Linear Feet	Assumed ACBM	Non-Friable	*NA	*NA	*NA					Ц	
13	Main Building	Original Construction	2' X 2' Acoustical Ceiling Tile	White and Gray, Various Patterns	М	2109	575	Square Feet	Non-ACBM	Friable	*NA	*NA	*NA				<u> </u>	Ц	
17	Main Building	Original Construction	Sink Undercoating	Various Colors	М	2109	1	Sink	Assumed ACBM	Non-Friable	*NA	*NA	*NA		_		<u> </u>	Ц	
19	Main Building	Original Construction	Drywall/Joint Compound	White	М	2109	300	Square Feet	Assumed ACBM	Friable	ND	PD	5					✓	
3	Main Building	Original Construction	Carpet Mastic	Various Colors	М	2110	760	Square Feet	Assumed ACBM	Non-Friable	*NA	*NA	*NA				<u> </u>	Ш	
4	Main Building	Original Construction	9" X 9" Floor Tile and Associated Mastic	Various Colors	М	2110	760	Square Feet	Assumed ACBM	Non-Friable	*NA	*NA	*NA					Ш	
5	Main Building	Original Construction	Cove Base Mastic	Various Colors	М	2110	50	Linear Feet	Assumed ACBM	Non-Friable	*NA	*NA	*NA		\perp		<u> </u>	Ш	
13	Main Building	Original Construction	2' X 2' Acoustical Ceiling Tile	White and Gray, Various Patterns	М	2110	760	Square Feet	Non-ACBM	Friable	*NA	*NA	*NA		\perp		\perp	Ц	
19	Main Building	Original Construction	Drywall/Joint Compound	White	М	2110	600	Square Feet	Assumed ACBM	Friable	ND	PD	5					√	
3	Main Building	Original Construction	Carpet Mastic	Various Colors	М	2111	710	Square Feet	Assumed ACBM	Non-Friable	*NA	*NA	*NA					Ш	
4	Main Building	Original Construction	9" X 9" Floor Tile and Associated Mastic	Various Colors	М	2111	710	Square Feet	Assumed ACBM	Non-Friable	*NA	*NA	*NA		\perp			Ш	
5	Main Building	Original Construction	Cove Base Mastic	Various Colors	М	2111	150	Linear Feet	Assumed ACBM	Non-Friable	*NA	*NA	*NA						



Chamberlain Middle School 720 Fairview Drive Carlisle, Ohio 45005 October 14, 2016

Type: M = Miscellaneous, T = Thermal Systems Insulation, S = Surfacing Condition: ND = No Damage, D = Damage, D = Damage Potential for Damage: NPD = No Potential for Damage, PD = Potential for Significant Damage

				Homogenous Area (I	HA)					А	CM Assessn	nent		Response Action						
HA#	Building	Addition	Material	Color/Description	Type	Functional Space	Quantity	Unit	Asbestos Determination	Friability	Current Condition	Potential for Damage	Category	Repair	Remove	Encapsulate	Isolate Area	O&M		
13	Main Building	Original Construction	2' X 2' Acoustical Ceiling Tile	White and Gray, Various Patterns	М	2111	710	Square Feet	Non-ACBM	Friable	*NA	*NA	*NA					П		
19	Main Building	Original Construction	Drywall/Joint Compound	White	М	2111	700	Square Feet	Assumed ACBM	Friable	ND	PD	5		7		T	√		
4	Main Building	Original Construction	9" X 9" Floor Tile and Associated Mastic	Various Colors	М	2112	1,350	Square Feet	Assumed ACBM	Non-Friable	*NA	*NA	*NA		7		T	П		
5	Main Building	Original Construction	Cove Base Mastic	Various Colors	М	2112	200	Linear Feet	Assumed ACBM	Non-Friable	*NA	*NA	*NA		7		1	П		
13	Main Building	Original Construction	2' X 2' Acoustical Ceiling Tile	White and Gray, Various Patterns	М	2112	1,350	Square Feet	Non-ACBM	Friable	*NA	*NA	*NA		T		T	П		
17	Main Building	Original Construction	Sink Undercoating	Various Colors	М	2112	2	Sinks	Assumed ACBM	Non-Friable	*NA	*NA	*NA					П		
19	Main Building	Original Construction	Drywall/Joint Compound	White	М	2112	300	Square Feet	Assumed ACBM	Friable	ND	PD	5					√		
1	Main Building	Original Construction	12" X 12" Floor Tile and Associated Mastic	Various Colors	М	2116	1,650	Square Feet	Assumed ACBM	Non-Friable	*NA	*NA	*NA							
2	Main Building	Original Construction	2' X 4' Acoustical Ceiling Tile	White and Gray, Various Patterns	М	2116	1,650	Square Feet	Non-ACBM	Friable	*NA	*NA	*NA					П		
3	Main Building	Original Construction	Carpet Mastic	Various Colors	М	2116	235	Square Feet	Assumed ACBM	Non-Friable	*NA	*NA	*NA							
5	Main Building	Original Construction	Cove Base Mastic	Various Colors	М	2116	150	Linear Feet	Assumed ACBM	Non-Friable	*NA	*NA	*NA							
14	Main Building	Original Construction	Laboratory Counters/Sinks	Black	М	2116	200	Square Feet	Assumed ACBM	Non-Friable	*NA	*NA	*NA							
15	Main Building	Original Construction	Hard Plaster	Various Colors	S	2116	1,650	Square Feet	Assumed ACBM	Friable	ND	PD	5					✓		
16	Main Building	Original Construction	Fume Hood	Gray	М	2116	32	Square Feet	Assumed ACBM	Non-Friable	*NA	*NA	*NA							
2	Main Building	Original Construction	2' X 4' Acoustical Ceiling Tile	White and Gray, Various Patterns	М	2117	1,325	Square Feet	Non-ACBM	Friable	*NA	*NA	*NA							
4	Main Building	Original Construction	9" X 9" Floor Tile and Associated Mastic	Various Colors	М	2117	1,325	Square Feet	Assumed ACBM	Non-Friable	*NA	*NA	*NA							
5	Main Building	Original Construction	Cove Base Mastic	Various Colors	М	2117	50	Linear Feet	Assumed ACBM	Non-Friable	*NA	*NA	*NA							
14	Main Building	Original Construction	Laboratory Counters/Sinks	Black	М	2117	100	Square Feet	Assumed ACBM	Non-Friable	*NA	*NA	*NA							



Chamberlain Middle School 720 Fairview Drive Carlisle, Ohio 45005 October 14, 2016

Type: M = Miscellaneous, T = Thermal Systems Insulation, S = Surfacing Condition: ND = No Damage, D = Damage, DD = Damage, DD = Damage Potential for Damage: NPD = No Potential for Damage, PD = Potential for Damage, PSD = Potential for Significant Damage

				Homogenous Area (I	HA)					CM Assessn	nent		ı	Respo	nse A	Actio	n	
HA#	Building	Addition	Material	Color/Description	Type	Functional Space	Quantity	Unit	Asbestos Determination	Friability	Current Condition	Potential for Damage	Category	Repair	Remove	Encapsulate Enclose	Isolate Area	0&M
15	Main Building	Original Construction	Hard Plaster	Various Colors	S	2117	1,325	Square Feet	Assumed ACBM	Friable	ND	PD	5					✓
2	Main Building	Original Construction	2' X 4' Acoustical Ceiling Tile	White and Gray, Various Patterns	М	2118	1,000	Square Feet	Non-ACBM	Friable	*NA	*NA	*NA					
3	Main Building	Original Construction	Carpet Mastic	Various Colors	М	2118	600	Square Feet	Assumed ACBM	Non-Friable	*NA	*NA	*NA					
4	Main Building	Original Construction	9" X 9" Floor Tile and Associated Mastic	Various Colors	М	2118	1,000	Square Feet	Assumed ACBM	Non-Friable	*NA	*NA	*NA					
15	Main Building	Original Construction	Hard Plaster	Various Colors	S	2118	1,000	Square Feet	Assumed ACBM	Friable	ND	PD	5					✓
2	Main Building	Original Construction	2' X 4' Acoustical Ceiling Tile	White and Gray, Various Patterns	М	2119	650	Square Feet	Non-ACBM	Friable	*NA	*NA	*NA					
4	Main Building	Original Construction	9" X 9" Floor Tile and Associated Mastic	Various Colors	М	2119	650	Square Feet	Assumed ACBM	Non-Friable	*NA	*NA	*NA					
15	Main Building	Original Construction	Hard Plaster	Various Colors	S	2119	650	Square Feet	Assumed ACBM	Friable	ND	PD	5					✓
1	Main Building	Original Construction	12" X 12" Floor Tile and Associated Mastic	Various Colors	М	2120	1,100	Square Feet	Assumed ACBM	Non-Friable	*NA	*NA	*NA					
2	Main Building	Original Construction	2' X 4' Acoustical Ceiling Tile	White and Gray, Various Patterns	М	2120	1,100	Square Feet	Non-ACBM	Friable	*NA	*NA	*NA					
5	Main Building	Original Construction	Cove Base Mastic	Various Colors	М	2120	120	Linear Feet	Assumed ACBM	Non-Friable	*NA	*NA	*NA					
18	Main Building	Original Construction	12" X 12" Acoustical Ceiling Tile and Associated Mastic	White	М	2120	60	Square Feet	Assumed ACBM	Friable	ND	PD	5					✓
1	Main Building	Original Construction	12" X 12" Floor Tile and Associated Mastic	Various Colors	М	2122	735	Square Feet	Assumed ACBM	Non-Friable	*NA	*NA	*NA					
2	Main Building	Original Construction	2' X 4' Acoustical Ceiling Tile	White and Gray, Various Patterns	М	2122	735	Square Feet	Non-ACBM	Friable	*NA	*NA	*NA					
3	Main Building	Original Construction	Carpet Mastic	Various Colors	М	2122	735	Square Feet	Assumed ACBM	Non-Friable	*NA	*NA	*NA					
5	Main Building	Original Construction	Cove Base Mastic	Various Colors	М	2122	120	Linear Feet	Assumed ACBM	Non-Friable	*NA	*NA	*NA					
3	Main Building	Original Construction	Carpet Mastic	Various Colors	М	2123	215	Square Feet	Assumed ACBM	Non-Friable	*NA	*NA	*NA					



Chamberlain Middle School 720 Fairview Drive Carlisle, Ohio 45005 October 14, 2016

Type: M = Miscellaneous, T = Thermal Systems Insulation, S = Surfacing Condition: ND = No Damage, D = Damage, D = Damage Potential for Damage: NPD = No Potential for Damage, PD = Potential for Significant Damage

				Homogenous Area (H	IA)					А	CM Assessn	nent		F	Resp	onse .	Actio	on
HA#	Building	Addition	Material	Color/Description	Туре	Functional Space	Quantity	Unit	Asbestos Determination	Friability	Current Condition	Potential for Damage	Category	Repair	Remove	Encapsulate	Isolate Area	O&M
4	Main Building	Original Construction	9" X 9" Floor Tile and Associated Mastic	Various Colors	М	2123	215	Square Feet	Assumed ACBM	Non-Friable	*NA	*NA	*NA				Τ	П
13	Main Building	Original Construction	2' X 2' Acoustical Ceiling Tile	White and Gray, Various Patterns	М	2123	215	Square Feet	Non-ACBM	Friable	*NA	*NA	*NA					
15	Main Building	Original Construction	Hard Plaster	Various Colors	S	2123	1,000	Square Feet	Assumed ACBM	Friable	ND	PD	5					✓
2	Main Building	Original Construction	2' X 4' Acoustical Ceiling Tile	White and Gray, Various Patterns	М	2201	560	Square Feet	Non-ACBM	Friable	*NA	*NA	*NA					
3	Main Building	Original Construction	Carpet Mastic	Various Colors	М	2201	560	Square Feet	Assumed ACBM	Non-Friable	*NA	*NA	*NA				┸	
4	Main Building	Original Construction	9" X 9" Floor Tile and Associated Mastic	Various Colors	М	2201	560	Square Feet	Assumed ACBM	Non-Friable	*NA	*NA	*NA				┸	
15	Main Building	Original Construction	Hard Plaster	Various Colors	S	2201	1,500	Square Feet	Assumed ACBM	Friable	ND	PD	5				┸	✓
2	Main Building	Original Construction	2' X 4' Acoustical Ceiling Tile	White and Gray, Various Patterns	М	2202	560	Square Feet	Non-ACBM	Friable	*NA	*NA	*NA				┸	Ш
3	Main Building	Original Construction	Carpet Mastic	Various Colors	М	2202	560	Square Feet	Assumed ACBM	Non-Friable	*NA	*NA	*NA				┸	
4	Main Building	Original Construction	9" X 9" Floor Tile and Associated Mastic	Various Colors	М	2202	560	Square Feet	Assumed ACBM	Non-Friable	*NA	*NA	*NA				┸	
15	Main Building	Original Construction	Hard Plaster	Various Colors	S	2202	1,500	Square Feet	Assumed ACBM	Friable	ND	PD	5					✓
2	Main Building	Original Construction	2' X 4' Acoustical Ceiling Tile	White and Gray, Various Patterns	М	2203	650	Square Feet	Non-ACBM	Friable	*NA	*NA	*NA				┸	Ш
3	Main Building	Original Construction	Carpet Mastic	Various Colors	М	2203	650	Square Feet	Assumed ACBM	Non-Friable	*NA	*NA	*NA				┸	
4	Main Building	Original Construction	9" X 9" Floor Tile and Associated Mastic	Various Colors	М	2203	650	Square Feet	Assumed ACBM	Non-Friable	*NA	*NA	*NA				┸	Ш
15	Main Building	Original Construction	Hard Plaster	Various Colors	S	2203	2,000	Square Feet	Assumed ACBM	Friable	ND	PD	5					✓
2	Main Building	Original Construction	2' X 4' Acoustical Ceiling Tile	White and Gray, Various Patterns	М	2204	650	Square Feet	Non-ACBM	Friable	*NA	*NA	*NA				\perp	
3	Main Building	Original Construction	Carpet Mastic	Various Colors	М	2204	650	Square Feet	Assumed ACBM	Non-Friable	*NA	*NA	*NA					Ш
4	Main Building	Original Construction	9" X 9" Floor Tile and Associated Mastic	Various Colors	М	2204	650	Square Feet	Assumed ACBM	Non-Friable	*NA	*NA	*NA					
15	Main Building	Original Construction	Hard Plaster	Various Colors	S	2204	2,000	Square Feet	Assumed ACBM	Friable	ND	PD	5					✓



Chamberlain Middle School 720 Fairview Drive Carlisle, Ohio 45005 October 14, 2016

Type: M = Miscellaneous, T = Thermal Systems Insulation, S = Surfacing Condition: ND = No Damage, D = Damage, D = Damage Potential for Damage: NPD = No Potential for Damage, PD = Potential for Significant Damage

				Homogenous Area (I	IA)					А	CM Assessn	nent		F	kespo	nse A	ction	n
HA#	Building	Addition	Material	Color/Description	Type	Functional Space	Quantity	Unit	Asbestos Determination	Friability	Current Condition	Potential for Damage	Category	Repair	Remove	Encapsulate Enclose	Isolate Area	O&M
2	Main Building	Original Construction	2' X 4' Acoustical Ceiling Tile	White and Gray, Various Patterns	М	2205	650	Square Feet	Non-ACBM	Friable	*NA	*NA	*NA		Т	Т	Γ	П
3	Main Building	Original Construction	Carpet Mastic	Various Colors	М	2205	650	Square Feet	Assumed ACBM	Non-Friable	*NA	*NA	*NA					П
4	Main Building	Original Construction	9" X 9" Floor Tile and Associated Mastic	Various Colors	М	2205	650	Square Feet	Assumed ACBM	Non-Friable	*NA	*NA	*NA					
15	Main Building	Original Construction	Hard Plaster	Various Colors	S	2205	2,000	Square Feet	Assumed ACBM	Friable	ND	PD	5					✓
2	Main Building	Original Construction	2' X 4' Acoustical Ceiling Tile	White and Gray, Various Patterns	М	2206	560	Square Feet	Non-ACBM	Friable	*NA	*NA	*NA			\perp		Ц
3	Main Building	Original Construction	Carpet Mastic	Various Colors	М	2206	560	Square Feet	Assumed ACBM	Non-Friable	*NA	*NA	*NA			\perp		Ц
4	Main Building	Original Construction	9" X 9" Floor Tile and Associated Mastic	Various Colors	М	2206	560	Square Feet	Assumed ACBM	Non-Friable	*NA	*NA	*NA			\perp		Ц
15	Main Building	Original Construction	Hard Plaster	Various Colors	S	2206	1,500	Square Feet	Assumed ACBM	Friable	ND	PD	5			\perp		√
2	Main Building	Original Construction	2' X 4' Acoustical Ceiling Tile	White and Gray, Various Patterns	М	2207	560	Square Feet	Non-ACBM	Friable	*NA	*NA	*NA		\perp	\perp		Ц
3	Main Building	Original Construction	Carpet Mastic	Various Colors	М	2207	560	Square Feet	Assumed ACBM	Non-Friable	*NA	*NA	*NA		\perp	\perp		Ц
4	Main Building	Original Construction	9" X 9" Floor Tile and Associated Mastic	Various Colors	М	2207	560	Square Feet	Assumed ACBM	Non-Friable	*NA	*NA	*NA			\perp		Ц
15	Main Building	Original Construction	Hard Plaster	Various Colors	S	2207	1,500	Square Feet	Assumed ACBM	Friable	ND	PD	5					✓
2	Main Building	Original Construction	2' X 4' Acoustical Ceiling Tile	White and Gray, Various Patterns	М	2208	560	Square Feet	Non-ACBM	Friable	*NA	*NA	*NA		\perp	\perp		Ц
3	Main Building	Original Construction	Carpet Mastic	Various Colors	М	2208	560	Square Feet	Assumed ACBM	Non-Friable	*NA	*NA	*NA		\perp	\perp		Ц
4	Main Building	Original Construction	9" X 9" Floor Tile and Associated Mastic	Various Colors	М	2208	560	Square Feet	Assumed ACBM	Non-Friable	*NA	*NA	*NA			\perp		Ш
15	Main Building	Original Construction	Hard Plaster	Various Colors	S	2208	1,500	Square Feet	Assumed ACBM	Friable	ND	PD	5		\perp	\perp		√
2	Main Building	Original Construction	2' X 4' Acoustical Ceiling Tile	White and Gray, Various Patterns	М	2209	560	Square Feet	Non-ACBM	Friable	*NA	*NA	*NA		\perp	\perp		Ш
3	Main Building	Original Construction	Carpet Mastic	Various Colors	М	2209	560	Square Feet	Assumed ACBM	Non-Friable	*NA	*NA	*NA					
4	Main Building	Original Construction	9" X 9" Floor Tile and Associated Mastic	Various Colors	М	2209	560	Square Feet	Assumed ACBM	Non-Friable	*NA	*NA	*NA					



Chamberlain Middle School 720 Fairview Drive Carlisle, Ohio 45005 October 14, 2016

Type: M = Miscellaneous, T = Thermal Systems Insulation, S = Surfacing Condition: ND = No Damage, D = Damage, D = Damage Potential for Damage: NPD = No Potential for Damage, PD = Potential for Damage, PSD = Potential for Significant Damage

				Homogenous Area (I	HA)					Α	CM Assessn	nent			Respo	nse /	Actio	n
HA#	Building	Addition	Material	Color/Description	Туре	Functional Space	Quantity	Unit	Asbestos Determination	Friability	Current Condition	Potential for Damage	Category	Repair	Remove	Encapsulate	Isolate Area	O&M
15	Main Building	Original Construction	Hard Plaster	Various Colors	S	2209	1,500	Square Feet	Assumed ACBM	Friable	ND	PD	5				Ι	✓
4	Main Building	Original Construction	9" X 9" Floor Tile and Associated Mastic	Various Colors	М	2116 Storage	205	Square Feet	Assumed ACBM	Non-Friable	*NA	*NA	*NA					
13	Main Building	Original Construction	2' X 2' Acoustical Ceiling Tile	White and Gray, Various Patterns	М	2116 Storage	205	Square Feet	Non-ACBM	Friable	*NA	*NA	*NA					
14	Main Building	Original Construction	Laboratory Counters/Sinks	Black	М	2116 Storage	75	Square Feet	Assumed ACBM	Non-Friable	*NA	*NA	*NA					
3	Main Building	Original Construction	Carpet Mastic	Various Colors	М	Auditorium	4,000	Square Feet	Assumed ACBM	Non-Friable	*NA	*NA	*NA				┸	
7	Main Building	Original Construction	Curtains	Blue	М	Auditorium	500	Square Feet	Assumed ACBM	Friable	ND	PD	5			\perp	\perp	✓
15	Main Building	Original Construction	Hard Plaster	Various Colors	S	Auditorium	4,000	Square Feet	Assumed ACBM	Friable	ND	PD	5					✓
23	Main Building	Original Construction	Hard Plaster	White	S	Auditorium	700	Square Feet	Non-ACBM	Friable	*NA	*NA	*NA			\perp	\perp	
1	Main Building	Original Construction	12" X 12" Floor Tile and Associated Mastic	Various Colors	М	Board, Treasurer, and Director of Opps Offices	1,000	Square Feet	Assumed ACBM	Non-Friable	*NA	*NA	*NA					
3	Main Building	Original Construction	Carpet Mastic	Various Colors	М	Board, Treasurer, and Director of Opps Offices	2,000	Square Feet	Assumed ACBM	Non-Friable	*NA	*NA	*NA					
4	Main Building	Original Construction	9" X 9" Floor Tile and Associated Mastic	Various Colors	М	Board, Treasurer, and Director of Opps Offices	1,500	Square Feet	Assumed ACBM	Non-Friable	*NA	*NA	*NA					
15	Main Building	Original Construction	Hard Plaster	Various Colors	S	Board, Treasurer, and Director of Opps Offices	2,000	Square Feet	Assumed ACBM	Friable	ND	PD	5					✓
17	Main Building	Original Construction	Sink Undercoating	Various Colors	М	Board, Treasurer, and Director of Opps Offices	1	Sink	Assumed ACBM	Non-Friable	*NA	*NA	*NA					
8	Main Building	Original Construction	Boiler Units	Assumed Internal Components	М	Boiler Room	5	Boiler Units	Assumed ACBM	Non-Friable	*NA	*NA	*NA					
9	Main Building	Original Construction	Boiler Breeching Insulation	Gray	Т	Boiler Room	1,100	Square Feet	Assumed ACBM	Friable	ND	PD	5					✓
15	Main Building	Original Construction	Hard Plaster	Various Colors	S	Boy's RR (2108)	210	Square Feet	Assumed ACBM	Friable	ND	PD	5					✓



Chamberlain Middle School 720 Fairview Drive Carlisle, Ohio 45005 October 14, 2016

Type: M = Miscellaneous, T = Thermal Systems Insulation, S = Surfacing Condition: ND = No Damage, D = Damage, D = Damage Potential for Damage: NPD = No Potential for Damage, PD = Potential for Damage, PSD = Potential for Significant Damage

				Homogenous Area (F	IA)					А	CM Assessm	nent		F	lespo	nse A	ction	h
HA#	Building	Addition	Material	Color/Description	Type	Functional Space	Quantity	Unit	Asbestos Determination	Friability	Current Condition	Potential for Damage	Category	Repair	Remove	Enclose	Isolate Area	O&M
2	Main Building	Original Construction	2' X 4' Acoustical Ceiling Tile	White and Gray, Various Patterns	М	Cafeteria 2114	2,850	Square Feet	Non-ACBM	Friable	*NA	*NA	*NA					
4	Main Building	Original Construction	9" X 9" Floor Tile and Associated Mastic	Various Colors	М	Cafeteria 2114	2,850	Square Feet	Assumed ACBM	Non-Friable	*NA	*NA	*NA					
15	Main Building	Original Construction	Hard Plaster	Various Colors	S	Cafeteria 2114	2,850	Square Feet	Assumed ACBM	Friable	ND	PD	5					✓
20	Main Building	Original Construction	Pipe Insulation	Various Forms and Types (e.g. water lines, steam lines, roof drains, etc.)	Т	Concealed Areas of Building	500	Square Feet	Assumed ACBM	Friable	ND	PD	5					✓
15	Main Building	Original Construction	Hard Plaster	Various Colors	S	Connector Corridor	1,420	Square Feet	Assumed ACBM	Friable	ND	PD	5					✓
2	Main Building	Original Construction	2' X 4' Acoustical Ceiling Tile	White and Gray, Various Patterns	М	Сору	200	Square Feet	Non-ACBM	Friable	*NA	*NA	*NA					
15	Main Building	Original Construction	Hard Plaster	Various Colors	S	Cust. (2108)	100	Square Feet	Assumed ACBM	Friable	ND	PD	5					✓
15	Main Building	Original Construction	Hard Plaster	Various Colors	S	Cust. (2122)	45	Square Feet	Assumed ACBM	Friable	ND	PD	5		\perp			✓
15	Main Building	Original Construction	Hard Plaster	Various Colors	S	Cust. (Lobby)	500	Square Feet	Assumed ACBM	Friable	ND	PD	5					✓
15	Main Building	Original Construction	Hard Plaster	Various Colors	S	Girl's RR (2108)	210	Square Feet	Assumed ACBM	Friable	ND	PD	5					✓
15	Main Building	Original Construction	Hard Plaster	Various Colors	S	Girl's RR (Lobby)	150	Square Feet	Assumed ACBM	Friable	ND	PD	5					✓
1	Main Building	Original Construction	12" X 12" Floor Tile and Associated Mastic	Various Colors	М	Hallways	4,900	Square Feet	Assumed ACBM	Non-Friable	*NA	*NA	*NA					
2	Main Building	Original Construction	2' X 4' Acoustical Ceiling Tile	White and Gray, Various Patterns	М	Hallways	7,000	Square Feet	Non-ACBM	Friable	*NA	*NA	*NA					
4	Main Building	Original Construction	9" X 9" Floor Tile and Associated Mastic	Various Colors	М	Hallways	4,250	Square Feet	Assumed ACBM	Non-Friable	*NA	*NA	*NA					
13	Main Building	Original Construction	2' X 2' Acoustical Ceiling Tile	White and Gray, Various Patterns	М	Hallways	1,400	Square Feet	Non-ACBM	Friable	*NA	*NA	*NA					
15	Main Building	Original Construction	Hard Plaster	Various Colors	S	Hallways	10,000	Square Feet	Assumed ACBM	Friable	ND	PD	5					✓
1	Main Building	Original Construction	12" X 12" Floor Tile and Associated Mastic	Various Colors	М	Kitchen 2113	750	Square Feet	Assumed ACBM	Non-Friable	*NA	*NA	*NA					



Chamberlain Middle School 720 Fairview Drive Carlisle, Ohio 45005 October 14, 2016

Type: M = Miscellaneous, T = Thermal Systems Insulation, S = Surfacing Condition: ND = No Damage, D = Damage, D = Damage Potential for Damage: NPD = No Potential for Damage, PD = Potential for Significant Damage


				Homogenous Area (F	IA)					А	CM Assessn	nent		F	tespo	onse A	Actio	n
HA#	Building	Addition	Material	Color/Description	Type	Functional Space	Quantity	Unit	Asbestos Determination	Friability	Current Condition	Potential for Damage	Category	Repair	Remove	Encapsulate Enclose	Isolate Area	O&M
2	Main Building	Original Construction	2' X 4' Acoustical Ceiling Tile	White and Gray, Various Patterns	М	Library 2106	1,450	Square Feet	Non-ACBM	Friable	*NA	*NA	*NA			T	T	П
3	Main Building	Original Construction	Carpet Mastic	Various Colors	М	Library 2106	1,450	Square Feet	Assumed ACBM	Non-Friable	*NA	*NA	*NA					
4	Main Building	Original Construction	9" X 9" Floor Tile and Associated Mastic	Various Colors	М	Library 2106	1,450	Square Feet	Assumed ACBM	Non-Friable	*NA	*NA	*NA					
15	Main Building	Original Construction	Hard Plaster	Various Colors	S	Library 2106	1,450	Square Feet	Assumed ACBM	Friable	ND	PD	5			\perp		✓
2	Main Building	Original Construction	2' X 4' Acoustical Ceiling Tile	White and Gray, Various Patterns	М	Lobby	450	Square Feet	Non-ACBM	Friable	*NA	*NA	*NA				╧	Ш
15	Main Building	Original Construction	Hard Plaster	Various Colors	S	Lobby	450	Square Feet	Assumed ACBM	Friable	ND	PD	5				╧	✓
1	Main Building	Original Construction	12" X 12" Floor Tile and Associated Mastic	Various Colors	М	Office	500	Square Feet	Assumed ACBM	Non-Friable	*NA	*NA	*NA					
3	Main Building	Original Construction	Carpet Mastic	Various Colors	М	Office	500	Square Feet	Assumed ACBM	Non-Friable	*NA	*NA	*NA					
15	Main Building	Original Construction	Hard Plaster	Various Colors	S	Office	600	Square Feet	Assumed ACBM	Friable	ND	PD	5					✓
15	Main Building	Original Construction	Hard Plaster	Various Colors	S	RR (2122)	60	Square Feet	Assumed ACBM	Friable	ND	PD	5					✓
7	Main Building	Original Construction	Curtains	Blue	М	Stage	500	Square Feet	Assumed ACBM	Friable	ND	PD	5					✓
22	Main Building	Original Construction	Hard Plaster	White/Gray	S	Stage	1,000	Square Feet	Non-ACBM	Friable	*NA	*NA	*NA					
6	Main Building	Original Construction	Fire Doors and Insulated Doors	Various Colors	М	Throughout Building	120	Doors	Assumed ACBM	Non-Friable	*NA	*NA	*NA			\perp		
10	Main Building	Original Construction	Window and Door Caulking	Various Colors	М	Throughout Building	20,000	Linear Feet	Assumed ACBM	Non-Friable	*NA	*NA	*NA			\perp	\perp	Ш
11	Main Building	Original Construction	Window Glazing Compound	Various Colors	М	Throughout Building	5,000	Linear Feet	Assumed ACBM	Non-Friable	*NA	*NA	*NA			\perp	\perp	Ш
20	Main Building	Original Construction	Pipe Insulation	Various Forms and Types (e.g. water lines, steam lines, roof drains, etc.)	Т	Throughout Building	3,500	Linear Feet	Assumed ACBM	Friable	ND	PD	5					√
21	Main Building	Original Construction	Chalkboard, Bulletin Board, and Dry-Erase Board Mastic	Various Colors	М	Throughout Building	6,000	Square Feet	Assumed ACBM	Non-Friable	*NA	*NA	*NA					



Chamberlain Middle School 720 Fairview Drive Carlisle, Ohio 45005 October 14, 2016

Type: M = Miscellaneous, T = Thermal Systems Insulation, S = Surfacing Condition: ND = No Damage, D = Damage, D = Damage Potential for Damage: NPD = No Potential for Damage, PD = Potential for Damage, PSD = Potential for Significant Damage

				Homogenous Area (H	IA)					A	CM Assessn	nent		ı	Respo	onse A	ctio	n
HA	# Building	Addition	Material	Color/Description	Type	Functional Space	Quantity	Unit	Asbestos Determination	Friability	Current Condition	Potential for Damage	itego	Repair	Remove	Encapsulate Enclose	Isolate Area	
12	Main Building	Original Construction	Insulated Window Panels	Various Colors	Μ	Throughout Building	60	Panels	Assumed ACBM	Non-Friable	*NA	*NA	*NA					
20	Main Building	Original Construction	Pipe Insulation	Various Forms and Types (e.g. water lines, steam lines, roof drains, etc.)	T	Throughout Building (Above Ceilings, Inside Walls, Tunnels, Pipe Chases, etc.)	500	Square Feet	Assumed ACBM	Friable	ND	PD	5					√



MANAGEMENT PLANNER'S GENERAL RECOMMENDATIONS

MANAGEMENT PLANNER'S GENERAL RECOMMENDATIONS

The following represents the recommendations for the asbestos within the Chamberlain Middle School Building:

All ACBM in the school shall be managed in place in accordance with the original AHERA Operations and Maintenance (O & M) Program. The condition of such materials will be monitored until all the ACBM have been removed from the building. A successful O & M Program includes the following elements:

- A. Cleaning All areas of the school where friable ACBM or friable suspected ACBM assumed to be ACM are present shall be cleaned at least once after the completion of the initial inspection. Additional cleaning may be necessary if the Management Planner makes a written recommendation indicating methods and frequency of such cleaning.
- **B. O & M Activities** The LEA shall ensure that the procedures described below are followed to protect building occupants from any O & M activities that may disturb known or assumed ACM:
 - 1. Restrict entry into the area either by physically isolating or by scheduling.
 - 2. Post warning signs to prevent entry by unauthorized persons.
 - 3. Shut off or temporarily modify the air-handling system.
 - 4. Shut off or temporarily modify the air-handling system.
 - 5. Use proper work practices and engineering controls such as wet methods, protective clothing, HEPA-vacuums, mini enclosures/glove bags etc., to inhibit spread of fibers.
 - 6. Place all asbestos debris and other contaminated materials in a sealed, leaktight container for disposal.
- **C. Minor Fiber Release Episodes** The LEA shall ensure that the procedures described below are followed in the event of a minor fiber release episode (i.e., disturbance of 3 linear/square feet or less of friable ACM):
 - 1. Saturate the debris using wet method.
 - 2. Place the debris in a sealed leak-tight container and clean the area.
 - 3. Repair the area of damaged ACBM with materials such as asbestos-free spackling, plaster or insulation or seal with an encapsulant.
- **D. Major Fiber Release Episode -** The LEA shall ensure that the procedures described below are followed in the event of a major fiber release episode (i.e., disturbance of more than 3 linear/square feet of friable ACBM):
 - 1. Restrict entry into the area and post warning signs.

- 2. Shut off or temporarily modify the air handling system to prevent spread of fibers to other areas of the school.
- The response for any major fiber release episode must be designed by persons accredited to design response actions and conducted by persons accredited to conduct response actions.
- E. Periodic Surveillance -At least once every six (6) months after a management plan is in place, the LEA shall conduct periodic surveillance in the school that contains ACBM or assumed to contain ACM. The person conducting periodic surveillance shall visually inspect all areas in the school that have been identified in the management plan as having ACBM, record the date of surveillance, his/her name, and any changes in the condition of the materials and submit the record to the LEA Designated Person for inclusion in the management plan.
- F. Renovation and Demolition Activities -The EPA's National Emissions Standards for Hazardous Air Pollutants (NESAHP) regulation requires that a facility must conduct a thorough asbestos inspection to determine the presence, condition, and quantity of ACM prior to any renovation or demolition activity. Thorough inspections require identifying asbestos in both interior and exterior parts of the building, including inaccessible areas (requiring selective demolition inspection techniques). AHERA management plans do not satisfy the requirements of NESHAP for a thorough asbestos inspection. Please contact Dayton Environmental Testing, LLC prior to any renovation of demolition activity so that a thorough asbestos inspection can be performed.
- **G. Preventive Measures for Typical ACM-** The LEA shall institute appropriate preventive measures to eliminate the reasonable likelihood that the all ACBM within the building will become damaged, deteriorated or delaminated. Below are typical recommended preventive measures. If your building has a type of ACBM not covered below, please contact Tackett Environmental Services, Inc. for further guidance with preventive measures:
 - SURFACING MATERIALS "Surfacing Materials" means materials in a school building that are sprayed-on, troweled-on, or otherwise applied to surfaces. These include sprayed-on fireproofing materials on structural members, acoustical plaster, hard plaster on walls and ceilings or other materials applied to surfaces for acoustical, fireproofing, or other purposes.

Surfacing Materials are generally considered friable and can release asbestos fibers if damaged by impact, air erosion, vibration, and/or water intrusion. The following procedures, when properly implemented, will reduce the potential for fiber release:

- Maintain the materials in intact state and undamaged condition. Reduce the likelihood of fiber release by ensuring that the surfacing materials are not damaged by impact, scrapping, dusting, use of leaf blowers, etc.
- Prevent water leakage. If the material is significantly damaged, removal is the best option. For minor damage, enclosure is a temporary solution. Encapsulation of damaged sprayed-on fireproofing material is not recommended.
- Train the custodial people who are responsible for care and maintenance of surfacing materials.
- **2. THERMAL SYSTEM INSULATION (TSI) -** Thermal System Insulation (TSI)" means insulating materials applied to pipes, pipe fittings, boilers, breechings, tanks, ducts, or other components to prevent process heat loss or gain, water condensation, or for other purposes.

TSI is generally considered friable ACM. This means it can be easily damaged, increasing the potential for fiber release. The following procedures, when properly implemented, will reduce the potential for fiber release:

- Identify the locations and label TSI. Warning signs should be posted outside locations of TSI.
- Reduce the likelihood of fiber release by ensuring that the insulation is not damaged or otherwise disturbed. Avoid storing/stacking on/near TSI to reduce contact damage.
- Maintain the TSI in intact state and undamaged condition. Repair damaged areas as soon as possible to prevent further deterioration. If repair is not feasible due to extensive damage/deterioration, material will need to be properly removed..
- Train the custodial people who are responsible for care and maintenance of TSI.
- 3. MISCELLANEOUS MATERIALS "Miscellaneous Materials" are all other asbestos-containing materials in a school building that do not fall under the categories of Surfacing Materials or TSI. These include floor tiles, floor tile and carpet mastic, gypsum wallboard and joint compound, ceiling tiles and associated mastics, transite panels, laboratory counter tops, cove base and associated mastic, window caulking and glazing compounds etc. The following maintenance procedures are recommended for these materials:

 Maintain these materials in intact state and undamaged condition. Reduce the likelihood of fiber release by ensuring that the miscellaneous materials are not damaged by sanding, grinding, abrading, or other activities that may cause asbestos fibers to be released from the material. Below are additional recommendations for certain miscellaneous materials:

Vinyl Asbestos Floor Tiles (VAT) -are considered non-friable, however routine maintenance procedures such as spray-buffing, burnishing, wet scrubbing, and stripping can generate asbestos fibers. Following procedures, when properly implemented, will reduce the potential of fiber release:

- Do not sand, grind or abrade the tiles. Stripping of VAT should be done as infrequently as possible. When stripping becomes necessary, follow the appropriate work practices. Never perform dry stripping.
- During spray-buffing or burnishing the floor, operate the machine at the lowest workable speed and use the least abrasive pad. Use a wet mop for routine cleaning whenever possible.
- Routinely check whether chair and desk glides are in good condition and replace when necessary. Worn glides can gouge the floor and cause fiber release.
- Place carpets/floor mats in all entrances to reduce abrasion of floor tiles by sand and pebbles. During winter, have parking lots and walkways swept to the extent possible to avoid the tracking of salt and ice-melting compounds into the school by the students.
- Train the custodial people who are responsible for care and maintenance of VAT.

Ceiling Tiles, and if applicable Associated Mastic

 Reduce the likelihood of fiber release by limiting access to the area above the ceiling tiles. Maintain the ceiling tiles in undamaged condition.

Fire doors and other Insulated Doors

 Since there may be a number of different types of doors throughout the building, door cores must be considered to have asbestos-containing interior insulation unless sample result prove otherwise. Prior to performing any maintenance on any door (lock change, drilling, etc.), the door should be surveyed by qualified personnel to rule out the existence of an asbestos core.

Crawlspace and Tunnel Areas

 Reduce the likelihood of fiber release by limiting access to these areas. Entrances to these areas should remain sealed with an airtight covering. Entry should only be made for essential maintenance work by properly trained and authorized persons with proper personal protective equipment.



CURRENT INSPECTION/RE-INSPECTION REPORT





October 14, 2016

Mr. Jim Branson Maintenance Director Carlisle Local Schools 724 Fairview Drive Carlisle, Ohio 45005

Re: AHERA Triennial Re-Inspection Report Chamberlain Middle School 720 Fairview Drive, Carlisle, Ohio 45005 Carlisle, Ohio 45005

Dear Mr. Branson,

As required by the Asbestos Hazard Emergency Response Act (AHERA), Dayton Environmental Testing, LLC (DET) has completed the triennial re-inspection of the Chamberlain Middle School building located at 720 Fairview Drive in Carlisle, Ohio (Project Site).

DET Senior Project Manager and Ohio-certified Asbestos Hazard Evaluation Specialist Michael B. Lee conducted the triennial AHERA asbestos inspection of the Project Site on October 4, 2016.

Purpose and Scope

AHERA requires that local education agencies have an accredited Asbestos Hazard Evaluation Specialist conduct a re-inspection at least once every 3 years after a management plan has been established for each "School Building" that they lease, own, or otherwise use as a school building for asbestos-containing building material (ACBM). AHERA defines "School Buildings" as; (1) Any structure suitable for use as a classroom, including a school facility such as a laboratory, library, school eating facility, or facility used for the preparation of food, (2) Any gymnasium or other facility which is specially designed for athletic or recreational activities for an academic course in physical education, (3) Any other facility used for the instruction or housing of students or for the administration of educational or research programs, (4) Any maintenance, storage, or utility facility, including hallway, essential to the operation of any facility described in (1), (2), or (3) of this paragraph, (5) Any portico or covered exterior hallway or walkway, and (6) Any exterior portion of a mechanical system used to condition interior space.

_____ www.daytontesting.com _____

During the inspection of the Project Site, DET inspection of routinely assessable friable and

During the inspection of the Project Site, DET inspection of routinely assessable friable and non-friable asbestos-containing building material (ACBM) included the following:

- Visual re-inspection and re-assessment of the condition of all friable known or assumed ACBM
- Visual inspection of material that was previously considered non-friable ACBM and physically touching the material to determine whether it has become friable since the last inspection or re-inspection
- Identification of any homogeneous areas with material that has become friable since the last inspection or re-inspection
- Assessment of the condition of the newly friable materials in areas where samples are collected, and newly friable materials in areas that are assumed to be ACBM
- Re-assessment of the condition of friable known or assumed ACBM previously identified

Bulk Asbestos Sampling

DET Project Number: 16-068-001

During the re-inspection, DET collected samples of various ceiling tiles located within the building. This sampling was strictly limited to ceiling tile. No other building materials were included in this sampling. Most other building materials are currently assumed to be ACBM.

Samples were randomly collected from each homogeneous area sampled in accordance with the sampling procedures described in AHERA. Each sample was collected and placed in a clean, sealable vial or sealed bag and labeled with a unique sample identification number. This sample number was recorded on an Asbestos Bulk Sampling Log and the sample vial or bag. Supplemental information was also recorded on the Asbestos Bulk Sampling Log, including inspection date, the building name (or number), a brief description and location of the sample, and the type of material sampled (e.g. ceiling tile). The Asbestos Bulk Sampling Log is included in Attachment A.

The samples were transported, under chain of custody, to CEI Labs in Cary, North Carolina for analysis. CEI Labs is fully accredited by the National Voluntary Laboratory Accreditation Program (NVLAP # 101768-0), the agency sponsored by the National Institute of Standards and Technology providing EPA accreditation of laboratories analyzing bulk samples for asbestos content by Polarized Light Microscopy (PLM) under AHERA. Bulk samples were analyzed for asbestos content using EPA Method 600/M4-82/020, and when applicable EPA Method 600/R-93/116. Bulk sample analysis incorporates the use of stereoscopic microscopy and PLM coupled with dispersion staining. The analytical methods listed above, which the EPA currently recommends for the determination of asbestos in bulk samples of friable insulation materials, can be used for qualitative identification of six (6) morphologically different types of asbestos fibers: chrysotile, amosite, crocidolite, anthophyllite, tremolite, and actinolite asbestos.

_____ www.daytontesting.com _

Office Address: 35 Compark Road, Suite 203, Dayton, Ohio 45458 | Office Phone: (937) 751-7872 Serving: Ohio | Indiana | Kentucky | Michigan DET Project Number: 16-068-001

The EPA method specifies that the asbestos content in a bulk sample shall be estimated and reported as a finite percentage (rounded to the nearest percent) within the range of 0 to 100. Minute quantities of asbestos in bulk samples may be reported as "trace" or less than 1 percent (<1%). The analytical method determined the "area percent" asbestos or the percentage of the area of a microscopic field of view that is occupied by asbestos fibers.

The results of bulk samples are reported in a standard written laboratory report. The written report includes the client name, the laboratory identification numbers assigned to each bulk sample upon receipt by the laboratory sample custodian, and the sample number assigned to each bulk sample during the building inspection. The composition of the bulk sample is reported in percentages of asbestos (i.e., chrysotile, amosite, crocidolite, or other) and non-asbestos (i.e., cellulose, fiberglass, synthetic, or other) components.

Laboratory analysis indicated that asbestos was not detected in any of the ceiling tile samples collected from the Chamberlain Middle School building on October 4, 2016 by DET.

Inspection Assessment and Recommendations

During the inspection, DET assessed routinely assessable friable and non-friable known or assumed ACBM within the building. Building floor plans are included in Appendix A of the AHERA Asbestos Management Plan. The findings of the re-inspection are detailed on the AHERA Inspection Assessment and Recommendations Summary in Appendix B of the AHERA Asbestos Management Plan. This summary includes: the type, description, location, estimated quantity, friability, current condition, potential for damage, and recommend response actions, if any, for each friable and non-friable known or assumed ACBM within the building. General recommendations of the management planner are provided in Appendix C of the AHERA Asbestos Management Plan.

Please note this asbestos inspection was conducted to meet the requirements of AHERA. This inspection does not meet the requirements of NESHAP; therefore, a thorough asbestos inspection is required prior to any renovation or demolition activity.

_____ www.daytontesting.com _____

DET Project Number: 16-068-001

We sincerely appreciate the opportunity to provide this service to you. Please feel free to contact us if you have any questions regarding this report, or if we may be of further assistance to you.

Respectfully yours,

Michael B. Lee

Senior Project Manager

Ohio-Certified Asbestos Hazard Evaluation Specialist # ES34954

That B. Lee

Attachments:

- -Asbestos Bulk Sampling Log
- -Laboratory Analytical Report
- -Laboratory Accreditation

www.daytontesting.com _____

Dayton Environmental Testing, LLC

Asbestos Bulk Sampling Log

Chamberlain Middle School 720 Fairview Drive, Carlisle, Ohio 45005 Project Number: 16-068-001

Sample #	Group #	Collection Date	Material	Color/Description	Sample Location	Collected By
1-1	1	10/4/2016	Ceiling Tile	2' x 2' Ceiling Tile (Directional Fissured)	Room 146	M. Lee
1-2	1	10/4/2016	Ceiling Tile	2' x 2' Ceiling Tile (Directional Fissured)	Room 147	M. Lee
2-1	2	10/4/2016	Ceiling Tile	2' x 4' Ceiling Tile (Long Directional Side to Side Fissure)	Room 179	M. Lee
2-2	2	10/4/2016	Ceiling Tile	2' x 4' Ceiling Tile (Long Directional Side to Side Fissure)	Room 206	M. Lee
3-1	3	10/4/2016	Ceiling Tile	2' x 2' Ceiling Tile (Medium Random Fissures)	Hallway Outside Room 146	M. Lee
3-2	3	10/4/2016	Ceiling Tile	2' x 2' Ceiling Tile (Medium Random Fissures)	Hallway Outside Room 149	M. Lee
4-1	4	10/4/2016	Ceiling Tile	2' x 2' Plastic Covered Pink Ceiling Tile (Fine Fissures)	Room 149, East Side	M. Lee
4-2	4	10/4/2016	Ceiling Tile	2' x 2' Plastic Covered Pink Ceiling Tile (Fine Fissures)	Room 149, West Side	M. Lee
5-1	5	10/4/2016	Ceiling Tile	2' x 2' Plastic Covered Gray Ceiling Tile (Fine Fissures)	Room 179 Storage, West Side	M. Lee
5-2	5	10/4/2016	Ceiling Tile	2' x 2' Plastic Covered Gray Ceiling Tile (Fine Fissures)	Room 179 Storage, East Side	M. Lee
6-1	6	10/4/2016	Ceiling Tile	2' x 4' Ceiling Tile (Long Directional Side to Side Fissure)	Hallway West of Stage	M. Lee
6-2	6	10/4/2016	Ceiling Tile	2' x 4' Ceiling Tile (Long Directional Side to Side Fissure)	Board Office	M. Lee
6-3	6	10/4/2016	Ceiling Tile	2' x 4' Ceiling Tile (Long Directional Side to Side Fissure)	Room 178	M. Lee



October 13, 2016

Dayton Environmental Testing, LLC 35 Compark Road, Suite 203 Dayton, OH 45459

CLIENT PROJECT: Chamberlain Middle School; 16-068-001

CEI LAB CODE: B16-8433

Dear Customer:

Enclosed are asbestos analysis results for PLM Bulk samples received at our laboratory on October 7, 2016. The samples were analyzed for asbestos using polarizing light microscopy (PLM) per the EPA 600 Method.

Sample results containing >1% asbestos are considered asbestos-containing materials (ACMs) per EPA regulatory requirements. The detection limit for the EPA 600 Method is <1% asbestos by weight as determined by visual estimation.

Thank you for your business and we look forward to continuing good relations. If you have any questions, please feel free to call our office at 919-481-1413.

Kind Regards,

Tianbao Bai, Ph.D., CIH Laboratory Director





ASBESTOS ANALYTICAL REPORT By: Polarized Light Microscopy

Prepared for

Dayton Enviromental Testing, LLC

CLIENT PROJECT: Chamberlain Middle School; 16-068-001

CEI LAB CODE: B16-8433

TEST METHOD: EPA 600 / R93 / 116 and EPA 600 / M4-82 / 020

REPORT DATE: 10/13/16

TOTAL SAMPLES ANALYZED: 13

SAMPLES >1% ASBESTOS:

TEL: 866-481-1412

www.ceilabs.com



Asbestos Report Summary

By: POLARIZING LIGHT MICROSCOPY

PROJECT: Chamberlain Middle School; 16-068-001 **CEI LAB CODE:** B16-8433

METHOD: EPA 600 / R93 / 116 and EPA 600 / M4-82 / 020

Client ID	Layer	Lab ID	Color	Sample Description	ASBESTOS %
1-1		B212727	White,Gray	Ceiling Tile	None Detected
1-2		B212728	White,Gray	Ceiling Tile	None Detected
2-1		B212729	White,Gray	Ceiling Tile	None Detected
2-2		B212730	White,Gray	Ceiling Tile	None Detected
3-1		B212731	White,Gray	Ceiling Tile	None Detected
3-2		B212732	White,Gray	Ceiling Tile	None Detected
4-1		B212733	White,Pink	Ceiling Tile	None Detected
4-2		B212734	Pink	Ceiling Tile	None Detected
5-1		B212735	Gray	Ceiling Tile	None Detected
5-2		B212736	Gray	Ceiling Tile	None Detected
6-1		B212737	White,Gray	Ceiling Tile	None Detected
6-2		B212738	White,Gray	Ceiling Tile	None Detected
6-3		B212739	White,Gray	Ceiling Tile	None Detected



ASBESTOS BULK ANALYSIS

By: POLARIZING LIGHT MICROSCOPY

Client: Dayton Environmental Testing, LLC

35 Compark Road, Suite 203

Dayton, OH 45459

CEI Lab Code: B16-8433

Date Received: 10-07-16 **Date Analyzed:** 10-10-16

Date Reported: 10-13-16

Project: Chamberlain Middle School; 16-068-001

ASBESTOS BULK PLM, EPA 600 METHOD

Client ID Lab ID	Lab Description	Lab Attributes	NO Fibr	N-ASBESTOS ous		NENTS Fibrous	ASBESTOS %
1-1 B212727	Ceiling Tile	Heterogeneous White,Gray Fibrous Bound	50% 10%	Cellulose Fiberglass	35% 5%	Perlite Paint	None Detected
1-2 B212728	Ceiling Tile	Heterogeneous White,Gray Fibrous Bound	50% 10%	Cellulose Fiberglass	35% 5%	Perlite Paint	None Detected
2-1 B212729	Ceiling Tile	Heterogeneous White,Gray Fibrous Bound	50% 10%	Cellulose Fiberglass	35% 5%	Perlite Paint	None Detected
2-2 B212730	Ceiling Tile	Heterogeneous White,Gray Fibrous Bound	50% 10%	Cellulose Fiberglass	35% 5%	Perlite Paint	None Detected
3-1 B212731	Ceiling Tile	Heterogeneous White,Gray Fibrous Bound	50% 10%	Cellulose Fiberglass	35% 5%	Perlite Paint	None Detected
3-2 B212732	Ceiling Tile	Heterogeneous White,Gray Fibrous Bound	50% 10%	Cellulose Fiberglass	35% 5%	Perlite Paint	None Detected
4-1 B212733	Ceiling Tile	Heterogeneous White,Pink Fibrous Bound	45% 45%	Cellulose Fiberglass	5% 5%	Binder Paint	None Detected



ASBESTOS BULK ANALYSIS

By: POLARIZING LIGHT MICROSCOPY

Client: Dayton Environmental Testing, LLC

35 Compark Road, Suite 203

Dayton, OH 45459

CEI Lab Code: B16-8433

Date Received: 10-07-16 **Date Analyzed:** 10-10-16

Date Reported: 10-13-16

Project: Chamberlain Middle School; 16-068-001

ASBESTOS BULK PLM, EPA 600 METHOD

Client ID	Lab	Lab	NO	N-ASBESTOS	СОМРО	NENTS	ASBESTOS
Lab ID	Description	Attributes	Fibr	ous	Non-F	ibrous	%
4-2 B212734	Ceiling Tile	Heterogeneous Pink Fibrous Bound	45% 45%	Cellulose Fiberglass	10%	Binder	None Detected
5-1 B212735	Ceiling Tile	Heterogeneous Gray Fibrous Bound	45% 45%	Cellulose Fiberglass	10%	Binder	None Detected
5-2 B212736	Ceiling Tile	Heterogeneous Gray Fibrous Bound	45% 45%	Cellulose Fiberglass	10%	Binder	None Detected
6-1 B212737	Ceiling Tile	Heterogeneous White,Gray Fibrous Bound	50% 10%	Cellulose Fiberglass	35% 5%	Perlite Paint	None Detected
6-2 B212738	Ceiling Tile	Heterogeneous White,Gray Fibrous Bound	50% 10%	Cellulose Fiberglass	35% 5%	Perlite Paint	None Detected
6-3 B212739	Ceiling Tile	Heterogeneous White,Gray Fibrous Bound	50% 10%	Cellulose Fiberglass	35% 5%	Perlite Paint	None Detected



LEGEND: Non-Anth = Non-Asbestiform Anthophyllite

Non-Trem = Non-Asbestiform Tremolite

Calc Carb = Calcium Carbonate

METHOD: EPA 600 / R93 / 116 and EPA 600 / M4-82 / 020

LIMIT OF DETECTION: <1% by visual estimation

REGULATORY LIMIT: >1% by weight

Due to the limitations of the EPA 600 method, nonfriable organically bound materials (NOBs) such as vinyl floor tiles can be difficult to analyze via polarized light microscopy (PLM). EPA recommends that all NOBs analyzed by PLM, and found not to contain asbestos, be further analyzed by Transmission Electron Microscopy (TEM). Please note that PLM analysis of dust and soil samples for asbestos is not covered under NVLAP accreditation.

This report relates only to the samples tested or analyzed and may not be reproduced, except in full, without written approval by CEI Labs, Inc. CEI Labs makes no warranty representation regarding the accuracy of client submitted information in preparing and presenting analytical results. Interpretation of the analytical results is the sole responsibility of the client. This report may not be used by the client to claim product endorsement by NVLAP or any other agency of the U.S. Government.

ANALYST

APPROVED BY:

Laboratory Director

NVLAP LAB CODE 101768-0



730 SE Maynard Road, Cary, NC 27511 Tel: 866-481-1412; Fax: 919-481-1442

CHAIN OF CUSTODY

LAB USE ONLY: CEI Lab Code: ろし-8433(3) CEI Lab I.D. Range: B212727-13212739

Company:	Dayton Environmental Testing, LLC	Client #:	
Address:	35 Compark Road, Suite 203	Job Contact:	Michael Lee
	Dayton, Ohio 45459	Email:	Lee@DaytonTesting.com
Project Name:	Chamberlain Middle School	Tel:	937.751.7872
Project Address:	720 Fairview Drive, Carlisle, Ohio	Fax:	
Project ID #:	16-068-001	P.O. #:	

				TUR	AROU	ND TIME		
ASBESTOS	METHOD	4 HR*	8 HR*	12 HR*	1 DAY	2 DAY	3 DAY	5 DAY
PLM BULK	EPA 600							Х
PLM POINT COUNT (400)	EPA 600							
PLM POINT COUNT (1000)	EPA 600							
PLM GRAVIMETRIC	EPA 600							
PLM GRAV w POINT COUNT	EPA 600							
PCM AIR	NIOSH 7400							
TEM AIR	AHERA							
TEM AIR	EPA Level II							
TEM AIR	NIOSH 7402							
TEM BULK	CHATFIELD							
TEM DUST WIPE	ASTM D6480-05							
TEM DUST MICROVAC	ASTM D5755-03							
TEM QUALITATIVE	CEI LABS							
OTHER:								
LEAD PAINT	METHOD	4 HR*	8 HR*	12 HR*	24 HR	2 DAY	3 DAY	5 DAY
LEAD PAINT	EPA SW846 7000B							
LEAD WIPE	EPA SW846 7000B							
LEAD SOIL	EPA SW846 7000B							
LEAD AIR	NIOSH 7082							
OTHER:								

REMARKS: See Attached Asbestos Air Sampling Log.							Accept Samples		
				11			Reje	ect Samples	
Relinquished By:	Date/Time	01	/Received By:/	1		, Da	te/T	ime	
011111Ja	10/6/16 @ 17:00	1 ahred	1 Mal	1	10/	7/7	6	9:150	
					1	,			

*Call to confirm RUS

Samples will be disposed of 30 days after analysis.



Asbestos Bulk Sampling Log

Chamberlain Middle School 720 Fairview Drive, Carlisle, Ohio 45005

Project Number: 16-068-001

sample Group Collection Material		Material	Color/Description	Sample Location	Collected By	
1-1	1	10/4/2016	Ceiling Tile	2' x 2' Ceiling Tile (Directional Fissured)	Room 146	M. Lee
1-2	1	10/4/2016	Ceiling Tile	2' x 2' Ceiling Tile (Directional Fissured)	Room 147	M. Lee
2-1	2	10/4/2016	Ceiling Tile	2' x 4' Ceiling Tile (Long Directional Side to Side Fissure)	Room 179	M. Lee
2-2	2	10/4/2016	Ceiling Tile	2' x 4' Ceiling Tile (Long Directional Side to Side Fissure)	Room 206	M. Lee
3-1	3	10/4/2016	Ceiling Tile	2' x 2' Ceiling Tile (Medium Random Fissures)	Hallway Outside Room 146	M. Lee
3-2	3	10/4/2016	Ceiling Tile	2' x 2' Ceiling Tile (Medium Random Fissures)	Hallway Outside Room 149	M. Lee
4-1	4	10/4/2016	Ceiling Tile	2' x 2' Plastic Covered Pink Ceiling Tile (Fine Fissures)	Room 149, East Side	M. Lee
4-2	4	10/4/2016	Ceiling Tile	2' x 2' Plastic Covered Pink Ceiling Tile (Fine Fissures)	Room 149, West Side	M. Lee
5-1	5	10/4/2016	Ceiling Tile	2' x 2' Plastic Covered Gray Ceiling Tile (Fine Fissures)	Room 179 Storage, West Side	M. Lee
5-2	5	10/4/2016	Ceiling Tile	2' x 2' Plastic Covered Gray Ceiling Tile (Fine Fissures)	Room 179 Storage, East Side	M. Lee
6-1	6	10/4/2016	Ceiling Tile	2' x 4' Ceiling Tile (Long Directional Side to Side Fissure)	Hallway West of Stage	M. Lee
6-2	6	10/4/2016	Ceiling Tile	2' x 4' Ceiling Tile (Long Directional Side to Side Fissure)	Board Office	M. Lee
6-3	6	10/4/2016	Ceiling Tile	2' x 4' Ceiling Tile (Long Directional Side to Side Fissure)	Room 178	M. Lee

United States Department of Commerce National Institute of Standards and Technology



Certificate of Accreditation to ISO/IEC 17025:2005

NVLAP LAB CODE: 101768-0

CEI Labs, Inc.

Cary, NC

is accredited by the National Voluntary Laboratory Accreditation Program for specific services, listed on the Scope of Accreditation, for:

Asbestos Fiber Analysis

This laboratory is accredited in accordance with the recognized International Standard ISO/IEC 17025:2005.


This accreditation demonstrates technical competence for a defined scope and the operation of a laboratory quality management system (refer to joint ISO-ILAC-IAF Communique dated January 2009).

2016-04-01 through 2017-03-31

Effective Dates



For the National Voluntary Laboratory Accreditation Program



PERIODIC SURVEILLANCE FORMS



MANAGEMENT PLANNERS TRAINING RECORDS

OHIO DEPARTMENT OF HEALTH



246 North High Street Columbus, Ohio 43215

614/466-3543 www.odh.ohio.gov

John R. Kasich/Governor

Richard Hodges/Director of Health

February 25, 2016

Michael B Lee 2574 Crestwell Place Kettering OH 45420

RE: Asbestos Hazard Evaluation Specialist

Certification Number: ES34954 Expiration Date: 03/10/2017

Dear Michael B Lee:

This letter and enclosed certification card approves your request to be certified as an Asbestos Hazard Evaluation Specialist. You must present your card upon request at any project site while performing duties. Copies of cards are not acceptable as proof of certification.

This certification may be revoked by the Director of Health for violation of any of the requirements of 3701-34 of the Ohio Administrative Code.

If you have any questions, please call Kathy Butcher, Licensure Specialist, at 614-644-0226.

Sincerely,

Bill Robbins, Section Chief Bureau of Licensure Operations

Office of Health Assurance and Licensing



The InService Training Network

Asbestos Building Inspector and Management Planner Refresher Courses



Michael Lee

has successfully completed the Asbestos Building Inspector and Management Planner Refresher Courses and passed by at least 70% the course examinations for accreditation under Section 206 of the Toxic Substance Control Act, Title II, and Indiana 326 IAC 18-2 Provided by: The InService Training Network, Inc., 6813 Flags Center, Columbus, OH 43229 (614) 895-9323

Course Dates: November 6, 2015

Course Director:

Kurt/Varga

Expiration Date: November 6, 2016

Examination Date: November 6, 2015

Course Location: Magnolia, Ohio

Certificate Numbers: ITN-IR -5737 & MPR-5737



DESIGNATED PERSONS TRAINING RECORDS



EMPLOYEE TRAINING RECORDS

CERTIFICATE OF COMPLETION

Jim Branson

Has successfully completed the 16-hour Asbestos Operations and Maintenance Training Course meeting the requirements of OSHA's Asbestos in Construction Standard 29 CFR 1926.1101(k)(9)(v) for Workers and Competent Persons performing OSHA Class III activities and the Asbestos Hazard Emergency Response Act (AHERA) 40 CFR Part 763.92(a)(2) for repair personnel performing Small Scale-Short Duration activities. The above listed student has passed a course examination with a minimum score of 70% or better.

Course Location: Ledbetter Road Media Room, 541 Ledbetter Road, Xenia, Ohio

Date(s) of Course: March 2, 2016 to March 3, 2016

Examination Date: March 3, 2016

Annual Refresher Course Due By: March 3, 2017

Dayton
Environmental Testing, LLC

"Protecting You With Our Experience"

35 Compark Road, Suite 203, Dayton, Ohio 45459 | 937-751-7872

www.DaytonTesting.com

Michael B. Lee

March 3, 2016

Date


Course Instructor

Michael B. Lee

March 3, 2016

Course Director

Date



BLANK PREVENTATIVE MEASURES AND RESPONSE ACTION ACTIVITIES FORM


Preventative Measures and Response Action Activities Form

School							
Project Name	Date						
Contractor's Name							
Contractor's Address							
Disposal Facility Name							
Disposal Facility Location							
Location of the preventative measures and response a	ction:						
Description of the preventative measures and response action:							
Was an abatement design/specification prepared for theYes. If yes, attach specifications created to completNo.							


Attach to this document accreditation certificates, disposal certificates and results of air sampling report. The air sampling report shall include the following:

- name and signature of the person collecting the air samples,
- the location were the air samples were collected,
- date air samples were collected,
- name and address of the laboratory,
- date and method of analysis (attach laboratory report),
- name and signature of analyst,
- statement that laboratory meets applicable requirements

Please maintain a copy of this completed form and required attachments in Appendix J of the Management Plan.



COMPLETED PREVENTATIVE MEASURES AND RESPONSE ACTION ACTIVITIES FORMS




BLANK MAJOR/MINOR FIBER RELEASE FORM

Major/Minor Fiber Release Form

School:
Date of Episode:
Type of Episode:Major Fiber ReleaseMinor Fiber Release
Describe the fiber release episode, including the location, type of ACBM, method of repair, and preventative measure or response action taken:
Names of each person performing work:
If ACBM is removed, list the name and locations of the storage and disposal site for the ACM:

Please maintain a copy of this completed form and supplemental documentation in Appendix L of this Management Plan.




COMPLETED MAJOR/MINOR FIBER RELEASE FORMS



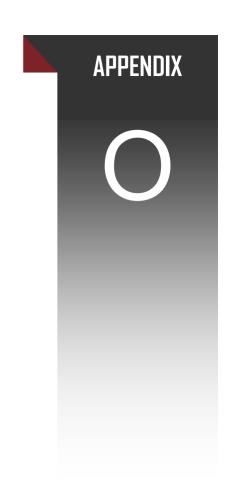
BLANK CLEANING FORM

Cleaning Form

School	<u></u>
Project Name	Date
Cleaning Location	
Cleaner's Name	
Methods used to complete cleaning:	
HEPA vacuum floors	
Steam-cleaning carpets	
HEPA vacuum other horizontal surfaces	
Wet-wipe horizontal surfaces	
Dispose of debris, filters, mop heads and	all cloths in sealed, leak tight containers
The purpose of this document is to record clea completed form in Appendix N of the Manager	. ,
Signature	_
Printed Name	



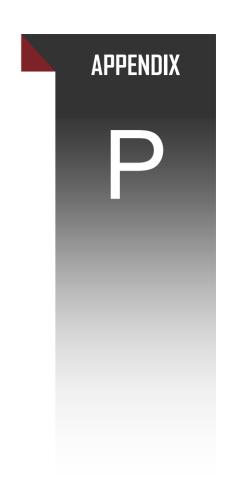
COMPLETED CLEANING FORMS



BLANK CERTIFICATE OF WORKER'S ACKNOWLEDGEMENT FORM

Certificate of Worker's Acknowledgement

3011001	
Project Name	Date
Contractor's Name	
This school building contains materials that have materials.	e been identified as asbestos-containing
WORKING WITH ASBESTOS CAN BE DANGE BEEN LINKED WITH VARIOUS TYPES OF CA ASBESTOS FIBERS THE CHANCE THAT YOL GREATER THAN THAT OF THE NON-SMOKIN	NCER. IF YOU SMOKE AND INHALE J WILL DEVELOP LUNG CANCER IS
The Owner for the above project requires that prodisturbance of building materials (i.e. drilling, sa management plan be referenced to determine if asbestos.	nding, removal), it is required that the
In the event materials that contain asbestos are with the proper respirator, be trained in its use a Employees must also be trained in safe work proon the job. These things are to have been done	and have received a medical examination. actices and in the use of the equipment found
RESPIRATORY PROTECTION : You must have and informed of the type respirator to be used o given a copy of the written respiratory protection equipped at no cost with the respirator to be use	n the above referenced project. You must be n manual issued by your employer. You must be
TRAINING COURSE: You must have been trainable as bestos and breathing as bestos dust and in proprotective measures. This training must have be method and length to the EPA Model Accreditate training (40 CFR Part 763, Subpart E, Appendix	oper work procedures and personal and area een the equivalent in curriculum, training ion Plan (MAP) asbestos abatement worker
MEDICAL EXAMINATION: You must have had months at no cost to you. This examination must function tests and may have included an evaluation	st have included: health history, pulmonary
By signing this document you are acknowledging about to work in has advised you of your rights to employer. Please maintain a copy of this completen.	o training and protection relative to your
Signature	<u> </u>
Printed Name	_ Witness



COMPLETED CERTIFICATE OF WORKER'S ACKNOWLEDGEMENT FORMS



ANNUAL NOTIFICATIONS

Carlisle Local Schools

MEMORANDUM

TO: Parents/Guardians, Students, Teachers, Staff and Support

Groups

FROM: James Branson

Asbestos Program Manager/Designated Person

RE: Annual Notification of Availability of Asbestos

Management Plan and Update of Activities

Carlisle Local Schools

DATE: October 14, 2016

On October 22, 1986, President Reagan signed into law the Asbestos Hazard Emergency Response Act (AHERA, Public Law 99-519). The law required the EPA to develop regulations which provide a comprehensive framework for addressing asbestos problems in public and private elementary and secondary schools. On October 30, 1987, EPA published the Asbestos-Containing Materials in Schools Rule (40 CFR Part 763 Subpart E). This new rule requires all school districts to inspect for friable and non-friable asbestos in school buildings, develop Management Plans that address asbestos hazards in school buildings, and implement response actions in a timely fashion.

One of the requirements of this law is to annually notify parents, teachers, staff, and support groups of the availability and location of the school building's Management Plan. The Management Plan for each school is located in the building's Main Office, along with a duplicate copy located in the Program Manager's/Designated Person's Office. Also, please be advised that information regarding any inspections/re-inspections, surveillances, response actions, and post-response action activities, if performed, are also included in the Management Plan and available for your review.

Should you have any questions regarding this memorandum, please contact me at (937) 746-0710 or email me at James.Branson@carlisleindians.org



PREVIOUS AHERA MANAGEMENT PLAN